


Region II Coordinated Public Transit-Human Services Transportation Plan Update

Final Report

August, 2015





Moving Public Transportation Into the Future

Table of Contents

Introduction	1
Purpose	1
Methodology	1
Acronyms	2
Potential Coordinated Transportation Funding Programs	3
Demographics	4
Overview	4
Population Projections	6
Population Density	6
Older Adult Population	6
Individuals with Disabilities	10
Household Income	11
Poverty Status	12
Zero Vehicle Households	13
Limited English Proficiency (LEP) Population	15
Existing Services	16
Overview	16
Inventory of Services and Key Stakeholders	17
Tri River Transit Authority	17
Prestera Center for Mental Health Services	19
Christian Help, Inc. of Mingo County	21
PRIDE Community Services, Inc	23
Autism Services Center	25
Mason County Action Group, Inc.	27
Logan-Mingo Area Mental Health, Inc.	29
Other Transportation Stakeholders	30



MTS Ambulance	30
Lincoln County Opportunity Company, Inc	30
H-N-H Taxi	31
Logan Emergency Ambulance Service Authority (L.E.A.S.A.)	31
Vehicle Utilization	31
Intercity Services	31
Summary of Transportation Services	31
Assessment of Unmet Needs and Gaps in Services	40
Introduction	40
Public and Stakeholder Involvement	40
Public and Stakeholder Meetings	40
Public Survey	41
Summary of Unmet Needs and Gaps in Services	46
Coordinated Transportation Challenges	47
Coordinated Transportation Priorities and Goals	48
Progress Since 2011 Coordination Plan	48
Updated Coordinated Transportation Goals - 2015 through 2019	48
Goals and Strategies	53
Goal #1: Improve Communication Among Public Transportation Providers, Non-Profits, For-Profits	
Goal #2: Provide Additional Transportation Options in the Region and Beyond	55
Goal #3: Ensure Vehicles Are Appropriately Sized to Meet Consumers' Needs	56
Goal #4: Establish an Affiliation/Membership with Statewide Transit Organizations	57
Goal #5: Remove the Barriers of Eligibility, Accessibility, and Affordability from Transportation	57
Goal #6: Establish a Central Trip Coordination Center for All Transportation Providers i the Region.	
Potential Funding Scenarios	59
Conclusions	60



INTRODUCTION

The Region II Coordinated Public Transit-Human Services Transportation Plan (HSTP) Update has been developed in response to requirements set forth by Moving Ahead for Progress in the 21st Century (MAP-21). MAP-21 is a Federal transportation law that became effective on October 1, 2012, as a reauthorization of surface transportation programs. MAP-21 requires the establishment of a locally developed coordinated public transit-human services transportation plan for all Federal Transit Administration programs in underserved populations. This plan updates the 2011 Region II Coordinated HSTP. It identifies and addresses transportation needs of individuals with disabilities, older adults, individuals with low incomes, and the general public. The plan also provides an overview of local transportation service providers and goals and strategies to address the identified unmet needs and gaps in services, in each geographic area.

Purpose

The purpose of this plan is to update the 2011 plan and to promote adequate utilization of Federally funded resources to promote mobility of older adults, individuals with disabilities, people with low incomes, and the general public. The coordinated planning effort is intended to result in the elimination of unnecessary service duplications, improved use of local, State, and Federal transportation dollars, and an overall improvement in transportation services provided within the study area.

Methodology

Local stakeholder and public participation measures were important to the development of the plan. The planning process involved public meetings, a public survey, demographic analysis, and an inventory of available transportation services. All public meetings and the survey were advertised in local newspapers. Invitations were also mailed to community stakeholders. Mailed invitations included flyers to be posted in public places to assist with the outreach and notification process. Transportation stakeholder organizations that were unable to attend the meetings were offered an opportunity to participate in an interview to discuss transportation resources and needs.

Unmet transportation needs and gaps in services were identified through input gathered from public outreach efforts, demographic analysis, and stakeholder inventory. Based on those needs and gaps in services, a series of goals, objectives, and strategies were developed. Local transportation stakeholders prioritized goals and strategies during the second public meeting.

ACRONYMS O D S

ADA: Americans with Disabilities Act

FTA: Federal Transit Administration

HSTP: Coordinated Public Transit-Human Services Transportation Plan/Update

MAP-21: Moving Ahead for Progress in the 21st Century

WV DOT/DPT: West Virginia Department of Transportation/Division of Public Transit

POTENTIAL COORDINATED TRANSPORTATION FUNDING PROGRAMS

Federal Section 5310 - Enhanced Mobility of Seniors and Individuals with Disabilities: Section

5310 is a formula grant program administered by the West Virginia Department of Transportation/Division of Public Transit. The program is intended to enhance the mobility for seniors and persons with disabilities by providing funds for programs to serve the special needs of transit-dependent populations beyond traditional public transportation services and Americans with Disabilities Act (ADA) complementary paratransit services. Capital grants require a 20% local match. Local match may be derived from any non-U.S. Department of Transportation Federal program, State programs, or local contributions or grants. Mobility Management and purchase of capital equipment is eligible for 80% funding through the Section 5310 program.

Eligible Recipients:

- States (for all areas under 200,000 in population) and designated recipients.
- Subrecipients: States or local government authorities, private non-profit organizations, or providers of public transportation that receive a grant indirectly through a recipient.

Federal Section 5311 – Rural Area Program: Section 5311 is a formula grant program administered by the West Virginia Department of Transportation/Division of Public Transit. Section 5311 funds may be used for eligible planning, capital, and operating expenses needed to provide efficient and coordinated public transportation service in non-urbanized areas. Job Access and Reverse Commute projects are also eligible under the program. Projects must provide for the maximum feasible coordination of public transportation resources assisted under this section with transportation services assisted by other Federal sources, and must provide the maximum feasible participation of private providers. Capital grants require a 20% local match. Operating grants require a 50% local match. Local match may be derived from any non-U.S. Department of Transportation Federal program, State programs, or local contributions or grants. Mobility Management and purchase of capital equipment is eligible for 80% funding through the Section 5311 program.

Eligible Recipients:

- ◆ Designated State agencies and Indian Tribes may apply directly to the Federal Transit Administration (FTA) for grants.
- Eligible subrecipients may include State agencies, local public bodies and agencies thereof, nonprofit organizations, Indian Tribes, and providers of public transportation services, including intercity bus service, in rural and small urban areas.

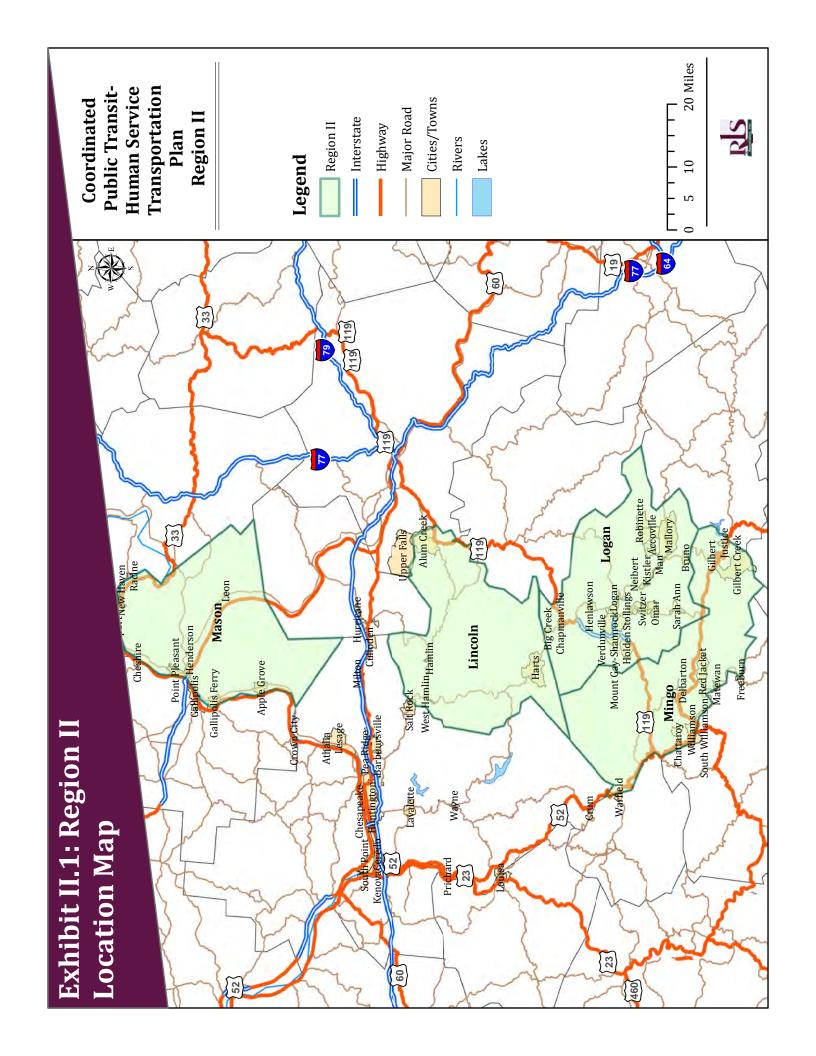
DEMOGRAPHICS Brahics

OVERVIEW

West Virginia's Region II is comprised of Lincoln, Logan, Mason, and Mingo Counties. Point Pleasant has an estimated population of 4,349 and is the largest city in the area. The Region II Planning and Development Council (PDC) is the planning organization that oversees transportation planning and development within the region. The map in Exhibit II.1 provides a depiction of the area included in this study.

The demographics of an area are a strong indicator of demand for transportation service. Relevant demographic data was collected and is summarized in this section.

The data provided in the following section has been gathered from multiple sources including the U.S. Census Bureau's 2013 American Community Survey (ACS) Five-Year Estimates and the State of West Virginia. These sources are used to ensure that the most current and accurate information is presented. It is important to note that the ACS Five-Year Estimates have been used to supplement census data that is not available through the 2010 Census. As a five-year estimate, the data represent a percentage based on a national sample and does not represent a direct population count.



POPULATION PROJECTIONS

The West Virginia University (WVU) Regional Research Institute projects the region's population will fall slightly to 108,167 by the end of 2015, a 4 percent decrease from the year 2010 population. The Institute projects an 8.6 percent decrease for the Region for the next 20 years. The most significant decrease in population will occur in Mingo County. The projected population of the area in 2030 is 102,968. Exhibit II.2 shows population trends between 2010 and 2030 for each county.

40,000 35,000 30,000 25,000 Lincoln 20,000 Logan Mason 15,000 Mingo 10,000 5,000 0 2010 2015 2020 2025 2030

Exhibit II.2 Projected Population Trends, 2010-2030

Source: WVU Regional Research Institute

POPULATION DENSITY

Exhibit II.3 illustrates the population density per square mile for the region. As illustrated, population is concentrated around Point Pleasant, Hamlin, Logan, and Williamson. All of these areas had the highest population per square mile, with block groups ranging from between 1,855 to 3,365 persons per square mile. Chapmanville, Williamson, Rossmore, Henderson, New Haven, and Mason have block groups of moderate population densities ranging from 259.9 to 803.8 people per square mile. The remaining portions in the region have population densities ranging from low (109.5 to 259.8) to very low (14.5 to 109.4).

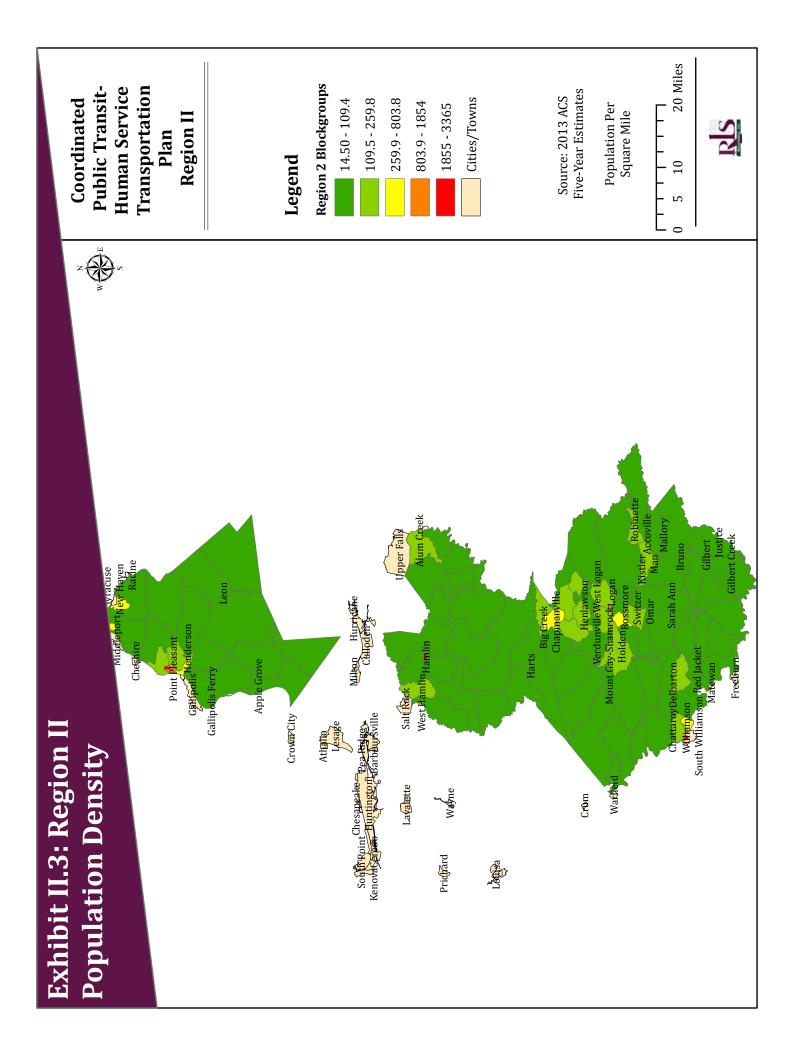
OLDER ADULT POPULATION

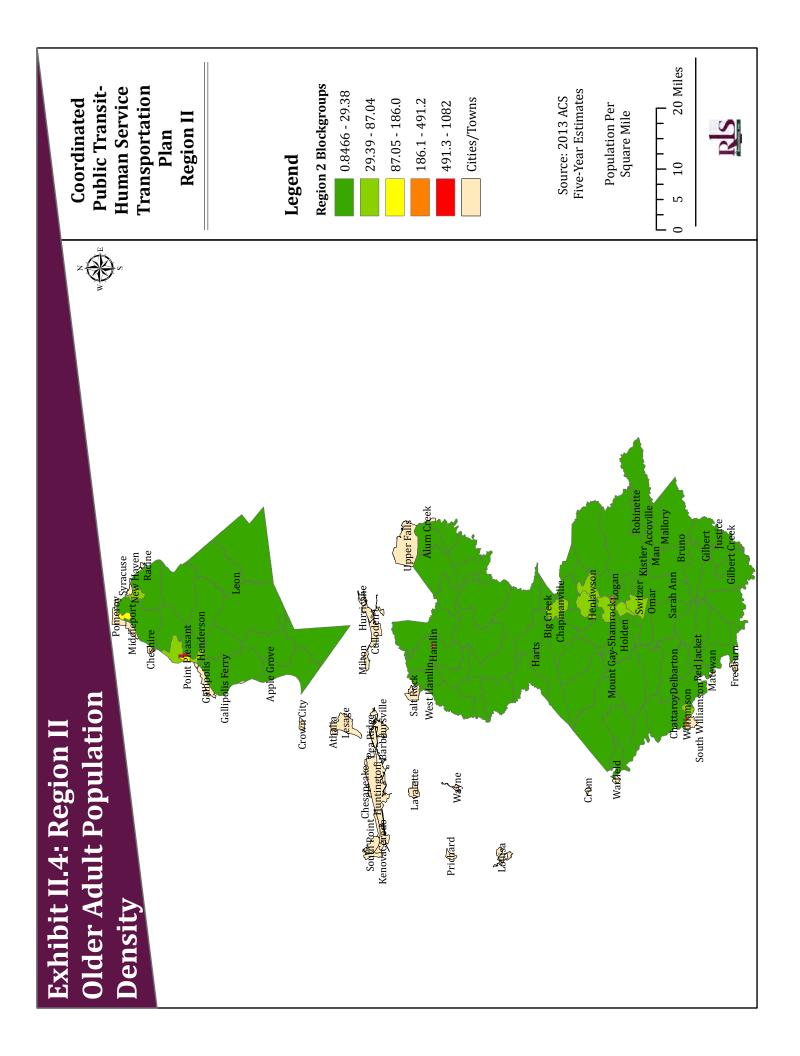
Older adults are most likely to use transportation services when they are unable to drive themselves or choose not to drive. Older adults also tend to be on a limited retirement income and, therefore, transportation services are a more economical option to owning a vehicle. For these reasons, the population of older adults in an area is an indicator of potential transit demand.

There is a trend occurring in the United States relating to the aging of the population. The two age cohorts with the largest percentage of growth over the last decade were the 50-54 year old cohort and the 45-49 year old cohort. People in these two age groups were primarily born during the post-WWII "baby boom," era defined by the Census Bureau as persons born from 1946 through 1964. These baby boomers are now reaching the age of 65 and are becoming more likely to use transportation services if they are available.

Further, the Administration on Aging (U.S. Department of Health and Human Services) reports that, based on a comprehensive survey of older adults, longevity is increasing and younger seniors are healthier than in all previously measured time in our history. Quality of life issues and an individual's desire to live independently will put increasing pressure on existing transit services to provide mobility to this population. As older adults live longer and remain independent, the potential need to provide public transit is greatly increased.

Exhibit II.4 illustrates the population density of persons over 65 years of age by block group. The concentrations of this age group mimic the densities of the overall population. Point Pleasant, Hamlin, Logan, and Williamson had the highest densities of older adults. These block groups with individuals 65 and over have densities higher than 186.1 people per square mile.





INDIVIDUALS WITH DISABILITIES

Enumeration of the population with disabilities in any community presents challenges. First, there is a complex and lengthy definition of a person with a disability in the Americans with Disabilities Act implementing regulations, which is found in 49 CFR Part 37.3. This definition, when applied to transportation services applications, is designed to permit a functional approach to disability determination rather than a strict categorical definition. In a functional approach, the mere presence of a condition that is typically thought to be disabling gives way to consideration of an individual's abilities to perform various life functions. In short, an individual's capabilities, rather than the mere presence of a medical condition, determine transportation disability.

The U.S. Census offers no method of identifying individuals as having a transportation related disability. The best available data for Region II is available through the 2013 ACS Five-Year Estimates of individuals with a disability. Exhibit II.5 is intended to provide a comparison of the disabled population in each county within the region.

The chart identifies the highest population of individuals with a disability reside in Logan County. The total disabled population estimate for Logan County is 10,807. Mingo County has an estimated 8,162 disabled people while Lincoln and Mason Counties have 5,903 and 5,570 respectively.

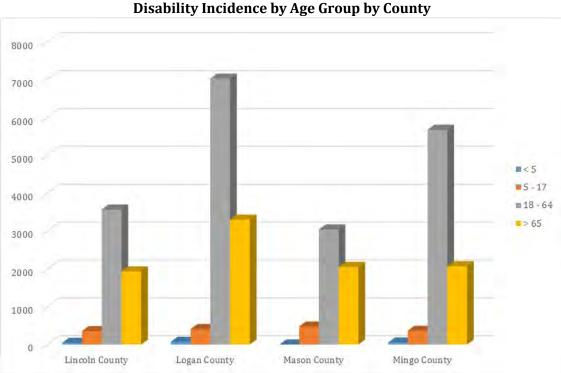


Exhibit II.5
Disability Incidence by Age Group by County

HOUSEHOLD INCOME

Exhibit II.6 illustrates the household incomes for the study area according to the 2013 ACS Five-Year Estimates. According to the survey, there are a total of 44,551 households in Region II. Of those households, about 50 percent earn less than \$35,000 annually. Of the households earning less than \$35,000, some 13 percent earned between \$25,000 and \$34,999. Another 25 percent earned between \$10,000 and \$24,999 and about 12 percent earned less than \$10,000 per year. The median household income for each area is shown in Exhibit II.7.

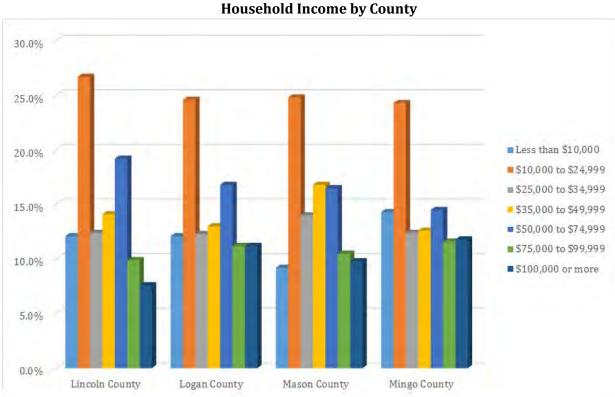


Exhibit II.7 Median Household Income

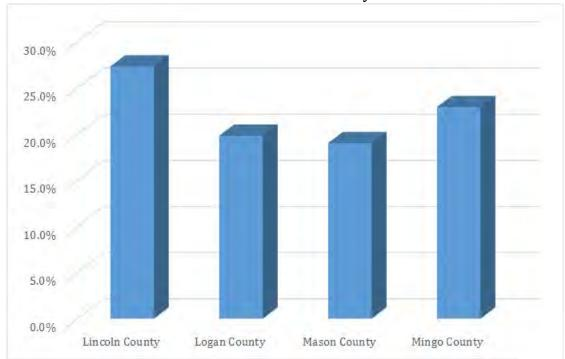
County	Median Income
Lincoln County	\$35,487
Logan County	\$36,999
Mason County	\$38,411
Mingo County	\$35,955

Source: 2013 ACS Five-Year Estimates

POVERTY STATUS

Exhibit II.8 illustrates the percentage of the population in each County that is living below the poverty level. Lincoln County has the highest percent of population living below the poverty level with 27.3 percent. Mingo County had the second highest percentage of population living in poverty with 22.9 percent. Logan and Mason Counties had 19.8 percent and 19 percent of the population living below the poverty level respectively.

Exhibit II.8 Percent Below Poverty



ZERO VEHICLE HOUSEHOLDS

The number of vehicles available to a housing unit is also used as an indicator of demand for transit service. There are 4,361 households in the region that have no available vehicle. This is 9.8 percent of all the households in the region. An additional 15,647 or 35.1 percent of households in the region have only one vehicle. Exhibit II.9 shows vehicle availability by the number of households in each county.

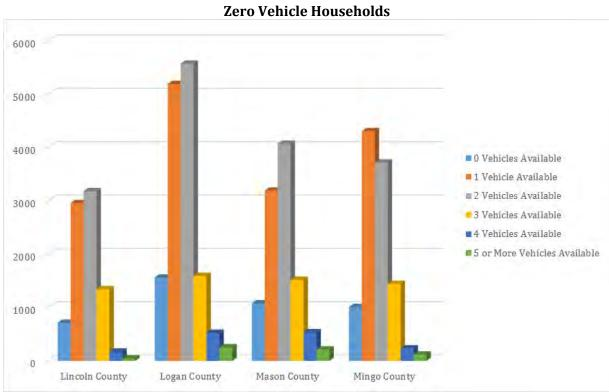
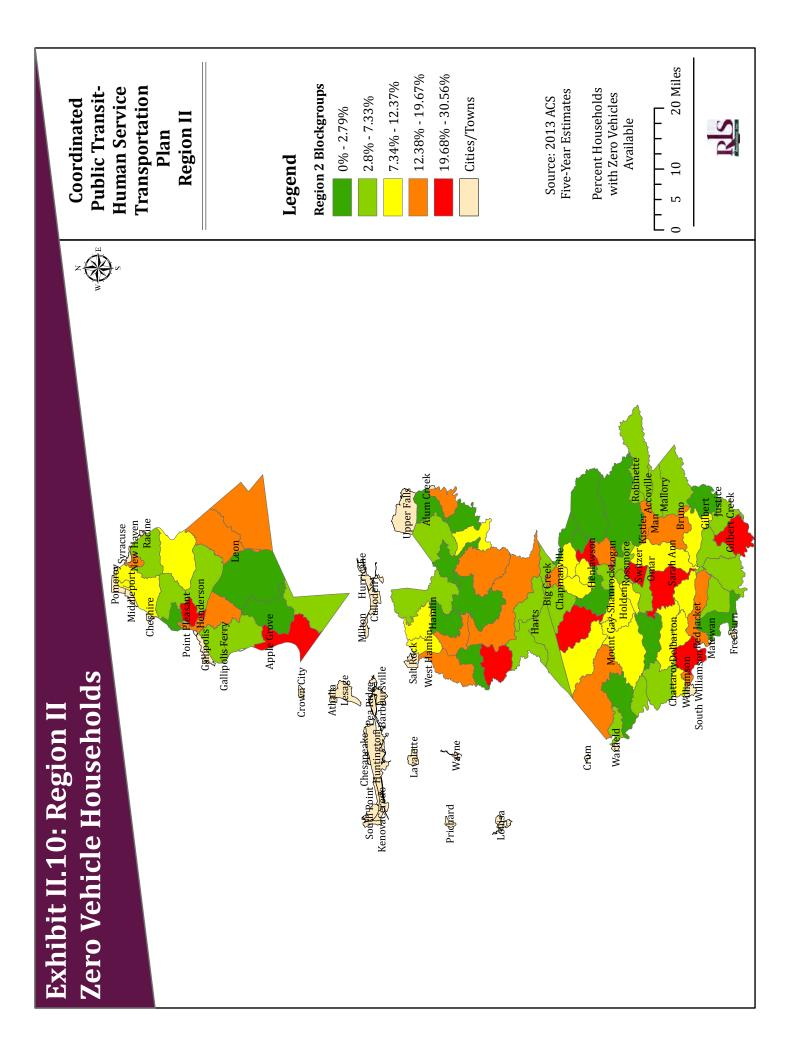


Exhibit II.9

Source: 2013 ACS Five-Year Estimates

Exhibit II.10 illustrates the percentage of housing units that have no available vehicle, according to 2013 ACS Five-Year Estimate data. The block groups with the red shading have the highest percentage of housing units with no available vehicles. The block group locations with the highest concentration of these households are scattered throughout the four county region. Over 19.68 percent of households within these block groups have no vehicle available. Areas with a moderately high percentage ranging from 12.38 to 19.67 percent of zero vehicle households can also be found throughout the region.



LIMITED ENGLISH PROFICIENCY (LEP) POPULATION

At the time of the 2013 ACS Five-Year Estimates, Region II had a total population of 111,833, of which 105,491 were individuals age 5 years and older. Of this population, 98.8 percent speak only English, while the remaining 1.2 percent speak other languages, either in addition to or instead of English. People who speak English "not well" or "not at all," which represent the LEP population, accounted for 0.1 percent of Region II's total population. This compares to the State of West Virginia LEP population of 0.3 percent. Exhibit II.11 shows the amount of LEP population in each County.

Exhibit II.11 LEP Population

	Population 5	Speak Only		
County	and Over	English	Total LEP	Percent LEP
Lincoln County	20,342	20,156	14	0.1%
Logan County	34,525	34,123	60	0.2%
Mason County	25,770	25,442	9	0.0%
Mingo County	24,854	24,542	47	0.2%
Region II Total	105,491	104,263	130	0.1%

Source: 2013 ACS Five-Year Estimates

Much like West Virginia overall, the largest share of the LEP population in Region II speak Spanish as their primary language. Statewide, 0.3 percent of the LEP population ages five (5) and older are Spanish-speaking. In Region II, 0.2 percent of the LEP population ages five (5) and older speak Spanish as their primary language. Exhibit II.12 shows the top five languages spoken in Region II other than English.

Exhibit II.12 Languages Spoken at Home

		0 0				
		Top 5 Languages Spoken Other Than English				
	Population 5	Spanish or				
County	and Over	Spanish Creole	German	Tagalog	Chinese	Korean
Lincoln County	20,342	89	0	0	0	9
Logan County	34,525	48	0	17	34	5
Mason County	25,770	31	105	0	0	0
Mingo County	24,854	44	7	38	0	0
Region II Total	105,491	212	112	55	34	14





OVERVIEW

The evaluation of service provider capabilities and the structure of transportation resources in each county of Region II provide coordinated transportation planners with the necessary foundation for designing changes that will complete and improve the network of transportation service. Multiple components of community outreach activities were utilized to encourage public and human service agency transportation providers and users to participate in the coordination planning efforts, to include public/stakeholder meetings and one-on-one interviews.

An understanding of existing resources, vehicle utilization, and financial information is necessary prior to implementation of new coordinated approaches to service for older adults, individuals with disabilities, and people with low incomes. The summary and vehicle utilization tables at the end of this chapter provide an overview of the vehicle inventories and utilization, hours of service, and passenger eligibility for each of the participating organizations (where information was provided by those organizations).

The ultimate goal for organizations in Region II that provide, purchase, or use transportation for older adults, individuals with disabilities, people with low incomes, and the general public is to improve upon the existing network of services. Service providers create new efficiencies so that their programs can provide more service with the existing level of funding and/or expand in the most appropriate areas. If services are to be expanded in the future, additional funding will be necessary. This document outlines several coordination strategies to be explored that can be accomplished through coordination of existing resources as well as strategies that can only be implemented with additional funding.

Certain coordinated transportation stakeholders are eligible for additional funding through the Federal Transit Administration's (FTA) Section 5310 Program, Enhanced Mobility for Seniors and Individuals with Disabilities and Section 5311 Program, Rural Area Formula Grants. Criteria for eligible applicants to the Section 5311 program are as follows:

- Public entities providing public transit services; or
- Private, non-profit entities designated by local government to provide public transit services.

Criteria for eligible applicants to Section 5310 are as follows:

- ◆ Private, non-profit 501(c)(3) corporations;
- Public bodies identified by the state as lead agencies in a coordination project; or
- Public bodies that certify that no private, non-profit corporations exist within their jurisdiction for the provision of elderly and disabled transportation.

Organizations that are not eligible applicants for Section 5310 may still benefit from the program through agreements with eligible organizations, and should seek partnerships and formal

contractual agreements with an eligible applicant in order to achieve the coordinated transportation goals.

INVENTORY OF SERVICES AND KEY STAKEHOLDERS

Key public and human service agency transportation stakeholders in Region II were invited to participate in public stakeholder/general public meetings with the West Virginia Division of Public Transit and RLS consulting team to discuss the existing transportation resources utilized for their consumers. In the Appendix is a list of stakeholder organizations that were invited to participate in the interviews and stakeholder/public meetings. A list of organizations that were represented at the stakeholder/public meeting is also provided in the Appendix.

The consulting team used the West Virginia Division of Public Transit Survey for updating of the West Virginia Transportation Providers Directory as well as a standard set of questions for individual stakeholder one-on-one interviews (email, phone call, face-to-face) to promote consistency in the findings. Stakeholders that provide transportation services described their programs and resources. Other organizations that purchase trips from a third party provider or arrange transportation on behalf of their consumers expressed several common interests regarding the unmet transportation needs of their consumers and the general public in Region II.

The following paragraphs describe the transportation provided by each of the participating organizations. The organizations that participated in the survey and/or interview with the consulting team are listed below:

- ♦ Autism Services Center
- ♦ Mason County Action Group Inc.
- ◆ PRIDE Community Services, Inc.
- ♦ Christian Help, Inc. of Mingo County
- ◆ Tri River Transit Authority
- ♦ Prestera Center for Mental Health Services
- ♦ Logan-Mingo Area Mental Health, Inc.
- ♦ Lincoln County Opportunity Company, Inc.
- ♦ H-N-H Taxi
- ♦ Logan Emergency Services Ambulance Service Authority
- **♦** MTS Ambulance

Descriptions of the transportation related services provided by these organizations are provided on the following pages:

TRI RIVER TRANSIT AUTHORITY

The Tri River Transit Authority provides public transportation services to residents of Lincoln, Logan and Boone Counties in southwestern West Virginia. This agency provides deviated route and demand response transportation. Deviated route service means that in addition to boarding the bus

at the specified stops listed on the bus schedule, passengers can request to be picked up or dropped off up to $\frac{3}{4}$ of a mile off the bus route. These routes include:

- ♦ Logan Madison Omar
- ♦ Logan Ranger Barboursville
- ♦ Man Logan Madison
- ♦ Omar Logan Madison
- ♦ Clothier Madison Southridge
- ♦ Whitesville Charleston Southridge
- ♦ Wharton Madison Southridge-Charleston
- ♦ West Hamlin Hamlin
- ♦ Hamlin Yawkey Southridge

Tri River Transit Authority operates 13 vans and three buses, all accessible, as well as three plain minivans.

The following table provides a summary of Tri River Transit Authority service statistics:

Tri River Transit Authority		
Programs:	Transportation	
Client Eligibility:	General Public	
Hours/Days of Service:	4:15 AM to 6:30 PM Monday – Saturday	
Mode of Services:	Deviated Route and Curb-to-Curb Demand Response	
Annual Trips Provided:	87,3041	
Annual Revenue Hours:	24,000	
Annual Transportation Cost:	\$998,000	
Cost per Passenger Trip	\$11.84	
Funding Sources for	Passenger Fares, Contract Revenue, Section 5311, State	
Transportation:	Funding, County Contributions, Advertising Revenue,	
	and Non-Emergency Medical Transportation (NEMT)	

WEST VIRGINIA REGION II COORDINATED PUBLIC TRANSIT-HUMAN SERVICES TRANSPORTATION PLAN UPDATE

¹Source: Tri River website (April, 2015)

Fare Structure and Eligibility

Tri River Transit Authority routes are open to the general public. The base fare is \$1.00 if boarding at a regular bus stop, an additional \$1.00 for crossing each zone boundary. Curb to curb service is available for \$2.00 plus an additional \$1.00 zone charge. These trips must be reserved in advance. Non-Emergency Medical Transportation (NEMT) passengers who do not have a Medical Card pay separate rates that are based on a person's income.

Scheduling

Individuals may schedule a curb-to-curb trip by calling the agency at least the day before the trip is needed. Persons may board at the specified stops listed on the bus schedules without an advance reservation. Passengers can request to be picked up or dropped off up to 3/4 of a mile off the bus route.

Coordination

Tri River Transit Authority provides some contract service for agencies located within Logan, Lincoln, and Boone Counties.

<u>Funding</u>

The Tri River Transit Authority utilizes a variety of funding sources to operate its transportation services. These include Federal Transit Administration Section 5311 funds which comprise just under one half of its operating revenues. The next largest sources of revenue are State of West Virginia funds and Medicaid funding. Other revenue sources include local contributions, advertising revenue, fares and other system generated revenues.

PRESTERA CENTER FOR MENTAL HEALTH SERVICES

The Prestera Center for Mental Health Services is a non-profit organization that focuses on providing services to individuals with mental health and other disabilities. The Center provides transportation for its consumers to and from program activities. Transportation is also provided at group homes located throughout the counties in Region II. Group home vehicles are operated by the staff working at the group home and may be used for any purpose, including but not limited to shopping, social, and medical appointments. The Prestera Center organization has over 50 locations throughout the region that are available to serve those most in need in Boone, Cabell, Clay, Kanawha, Logan, Lincoln, Mason, Putnam, and Wayne counties.

The following table provides a summary of transportation provided by Prestera Center for Mental Health Services.

Prestera	Center for Mental Health Services	
Programs:	Transportation, Addiction Recovery, Adult Services, Child Services, Intellectual Rehabilitation, and Crisis Support	
Client Eligibility:	Individuals with Mental Health Disorders and Individuals in Addiction Recovery	
Hours/Days of Service:	6:30 AM to 7:00 PM Monday – Friday	
Mode of Services:	Door-to-Door Demand Response	
Transportation Staff:	2 Dispatchers/Schedulers 1 Transit Coordinator 30 Drivers	
Annual Trips Provided:	This information is not tracked by Prestera Center because transportation is part of the consumer's program and not a separate expense	
Annual Transportation Cost:	Transportation expenses are not tracked separately from other program expenses and could not be estimated	
Cost per Passenger Trip	This information is not tracked by Prestera Center	
Funding Sources for Transportation:	Section 5310, Donations, Non-Emergency Medical Transportation (NEMT), and United Way	

Schedule and Service Area

Transportation services are operated in each of Prestera's program activity centers and group home locations. Currently, the center has 79 vehicles, four of which were purchased with Section 5310 funds. The hours of transportation are Monday through Friday 6:30 AM to 7:00 PM. Transportation services are provided door-to-door. Vehicles are spread out throughout their nine-county region. The director estimates that between eight and ten new vehicles are purchased for the program every year.

Fare Structure and Eligibility

There is no fare or accepted donations for passengers. Transportation expenses are included in the consumer's treatment program and are not billed separately.

Scheduling

Passengers are required to call 24 hours in advance for a trip that is not a re-occurring trip to and from a program. Vehicles that are maintained at the group homes are scheduled as needed; these vehicles are utilized similar to how a 'family car' for any household would be scheduled. If a resident needs to go somewhere and the vehicle and driver are available, the Prestera employee will provide the trip. If the vehicle is needed for an appointment, Prestera Center suggests reserving it at least 24 hours in advance.

Coordination

Prestera Center cooperates with the various aging programs that also provide transportation in the region such as Wayne County Community Services and Lincoln County Senior Program. Both of these senior programs coordinate with Prestera Center to pick up Prestera's consumers who live within their service areas. Also, the TTA bus stop is located on the Prestera Center property, and consumers are encouraged to utilize public transportation whenever possible. Prestera Center considers the agency's transportation service to be a last resort that is saved for consumers who do not live on the bus line or are not able to manage fixed route public transportation.

Funding

The Center received funding from the Federal Transit Administration Section 5310 Program via the West Virginia DPT to purchase all four of its accessible vehicles. Other funding for transportation is derived from Non-Emergency Medical Transportation, Title III-B, Bureau of Senior Services, Lottery Funds, Kanawha County Commission, foundation contributions and grants from charitable organizations.

CHRISTIAN HELP, INC. OF MINGO COUNTY

Christian Help, Inc. of Mingo County is a faith-based, non-profit assistance agency that serves primarily the low-income population of Mingo County. Programs include transportation, a food pantry, a free clothing store, and financial assistance for utility terminations, medicines, rental assistance, and other basic needs. Christian Help, Inc. of Mingo County offices are located at Virginia & Lincoln Streets, Kermit, WV, 25674. The agency provides transportation for low income persons, older adults, and individuals with disabilities to medical appointments, grocery stores, social service and government offices.

Mission Statement: To respond to situations of emergency or need with immediacy and simplicity, respecting the dignity of all, in the spirit of Jesus Christ.

The following table provides a summary of Christian Help, Inc. of Mingo County's transportation.

Christian Help, Inc. of Mingo County		
Programs:	Transportation, Food Pantry, Clothing Store, Emergency Financial Assistance with Utilities, Medicines, and Rent	
Client Eligibility:	Low-Income Persons, Older Adults, Individuals with Disabilities	
Hours/Days of Service:	8:00 AM to 5:00 PM Monday – Friday	
Mode of Services:	Door-to-Door Demand Response	
Transportation Staff:	1 Full-Time Dispatcher (Drives as Needed) 2 Full-Time Drivers 1 Part-Time Driver	
Annual Trips Provided:	9,592	
Annual Transportation Cost:	\$111,591	
Cost per Passenger Trip	\$11.63	
Funding Sources for Transportation:	Section 5310, Donations, and Other Grant Funds	

Schedule and Service Area

Transportation services are provided for Mingo County residents to destinations in and out of the county. The majority of the trips are to medical appointments and for shopping purposes.

Five vehicles are used to provide the transportation services. One is wheelchair accessible. The hours of transportation are Monday through Friday 8:00 AM to 5:00 PM. Transportation services are provided door to door. Drivers assist passengers as needed.

Fare Structure and Eligibility

Christian Help, Inc. of Mingo County does not charge fares and, while it accepts donations, it has no suggested donation amount. Donations can either be mailed to the agency or given to the drivers. In 2015, approximately \$2,007 in donations was collected from passengers for their transportation services.

Scheduling

Passengers are asked to call the dispatcher to schedule their transportation at least 24 hours in advance, though they can schedule trips months in advance. If there is room in the schedule, trips can be scheduled later than the 24-hour time period.

Coordination

Christian Help, Inc. of Mingo County participates in driver training with other agencies. It also coordinates with the local Department of Health and Human Resources (DHHR), doctors, hospital, and mental health agencies to provide transportation for their clients.

Funding

Christian Help, Inc. of Mingo County receives funding from the Federal Transit Administration Section 5310 Program via the West Virginia Division of Public Transit (DPT) to purchase transportation vehicles and contracted services funding to purchase transportation services for seniors and individuals with disabilities in Mingo County. Additional operating funds are provided through local foundations and donations.

PRIDE COMMUNITY SERVICES, INC.

PRIDE Community Services, Inc. is a non-profit organization that supports many programs for elderly, disabled and low income individuals. PRIDE offices are located at 699 Stratton Street, Logan, WV, 25601. The Senior Citizens Services Program provides transportation for older adults to the PRIDE center for daily congregant meals. Weekly trips are provided to local grocery stores and post offices. Informal routes pick up older adults from various areas of the county, PRIDE Community Services, Inc. also provides transportation services as part of its Head Start Program. Head Start eligible children are transported from their homes to local Head Start Centers throughout Logan County.

PRID	DE Community Services, Inc.
Programs: Transportation, Senior Nutrition, In-Home Care	
	Child & Adult Food Care Program, Case Management,
	Head Start, Healthy Homes, Housing, Supportive
	Services for Veteran Families (SSVSF),
	Weatherization, Residential Energy Assistance
	Program (REAP), Volunteer Income Tax Assistance
	Program (VITA), and Right From The Start
Client Eligibility:	Varies by Program
Hours/Days of Service:	8:30 AM to 4:30 PM Monday – Friday

Mode of Services:	Door-to-Door Demand Response
Transportation Staff:	1 Full-Time Director
	1 Part-Time Director
	5 Full-Time Drivers
	3 Part-Time Drivers
Annual Trips Provided:	Senior Trips: 4,200; Head Start Trips: 14,032
Annual Transportation Cost:	Senior: \$108,000; Head Start: \$176,000
Cost per Passenger Trip	\$22.00
Funding Sources for	Grants, Donations, Title III-B, Section 5310, CSBG,
Transportation:	Administration for Children & Families Office of
	Head Start

Schedule and Service Area

Transportation services are operated throughout Logan County, WV using various modes of transportation including vans, buses, passenger vehicles, and school buses. The hours of transportation are Monday through Friday, 8:30 AM – 4:30 PM for senior services; times vary for Head Start based upon school scheduling. Transportation services are provided door to door. Drivers assist passengers, as needed.

Fare Structure and Eligibility

While there is no set fare for passengers, donations are welcome. A donation box is located on each vehicle to collect passenger donations. There is a suggested sliding scale donation based upon income.

Scheduling

For transportation to and from the Senior Center, general fixed routes are followed, based on passenger locations. In the event that a senior passenger is not able to participate on the route, he or she is asked to call and inform the staff as soon as possible. Head Start bus routes are operated on fixed routes established at the start of each school year based on student locations. Head Start eligible children who require transportation outside of these fixed routes can be reimbursed for providing their own transportation to and from Head Start Centers.

Coordination

While there is no formal coordination of transportation trips, PRIDE does refer callers to other agencies they believe can meet the transportation needs of the caller. Most referrals are made to Tri River Transit. A bus stop is conveniently located in front of the PRIDE Center.

PRIDE takes transportation referrals from Logan-Mingo Area Mental Health, Inc. for older adults. When there is room in the transportation schedule, trips are provided. If PRIDE is not able to transport the passenger, they are referred to Tri River Transit Authority.

Because the Head Start Program for Logan County is operated by PRIDE, the Senior Program coordinates with it in several ways. Fleet cards are used to purchase fuel in an attempt to lower fuel costs. In addition, driver training is consolidated, when possible. When necessary, other PRIDE employees fill in for absent drivers. These actions are taken in an effort to reduce the overall costs for both programs.

The PRIDE Director of Senior Programs indicated that greater coordination among transportation providers and additional service hours would improve the transportation options currently available in Logan County. Offering scheduled transportation stops throughout the rural areas of Logan County would open doors for many citizens living in these areas who must rely on family, friends, and neighbors for their transportation needs.

PRIDE believes local elected officials, agency administrators and other community leaders are supportive of efforts to improve the transportation options in Logan County. PRIDE shares with others in the community the needs of their clients, which includes improved transportation options. Additionally, PRIDE participated in the 2011 Region II Coordinated Public Transit Human Service Transportation Plan.

Funding

PRIDE received funding from the Federal Transit Administration (FTA) Section 5310 via the West Virginia Department of Transportation, Division of Public Transit to purchase its transportation vehicles. Various grant sources, such as Title III-B of the Older Americans Act, and donations support the transportation program.

AUTISM SERVICES CENTER

Autism Services Center is a non-profit organization that provides services to individuals with autism and other developmental disabilities as well as their caregivers. The Center is located at 1005 B State Rt. 10 N, in West Hamlin. Transportation is provided by the Center for its clients from the Center to sites within Lincoln County, though occasionally trips are provided to destinations in Huntington, WV. Trips are provided to educate Center clients on the resources available to them within their community.

Center clients use Tri River Transit and Tri-State Transit Authority for daily transportation to and from the Center. Transportation costs are the responsibility of the client's family or caregiver.

	Autism Services Center	
Programs:	Transportation, Adult Day Programs, Educational, and Social Activities	
Client Eligibility:	Adults with Autism and Other Disabilities	
Hours/Days of	9:00 AM – 3:00 PM, Monday – Friday	
Service:		
Mode of Services:	Curb-to-Curb Demand Response	
Transportation Staff:	Staff Members Drive, As Needed	
Annual Trips	4,239 Estimated Trips	
Provided:		
Annual	\$2,875 Estimated Cost	
Transportation Cost:		
Cost per Passenger	\$.68	
Trip		
Funding Sources for	Agency Budget, Section 5310, and Medicaid	
Transportation:		

Schedule and Service Area

The transportation service is provided with one van that is wheelchair accessible. The hours of transportation vary according to the activities planned but are provided within agency operating hours of Monday through Friday 9:00 AM to 3:00 PM. The vehicle is a 2005 Ford E350, with 2 wheelchair positions. The vehicle had 31,986 miles at the time of the site visit.

Fare Structure and Eligibility

Clients are not charged a fare to ride the vehicle.

Scheduling

The transportation schedule is set based upon the community activities planned by the Center staff.

Coordination

While there is no formal coordination of transportation trips, the Center does refer clients to other agencies they believe can meet the transportation needs. Most referrals are made to Tri River Transit and the Tri-State Transit Authority.

The Center, on occasion, assists its clients with scheduling medical appointment transportation with Tri River Transit. They also provide an aide to Tri River Transit to assist their clients on and off the vehicle that transports them to and from the Center.

The Center staff believes greater coordination among transportation providers and additional service hours would improve the transportation options currently available in Lincoln County. Improved communications with community leaders about the need for transportation services is also needed.

Funding

The Center funds its transportation services from its general fund budget.

MASON COUNTY ACTION GROUP, INC.

Mason County Action Group, Inc. (MCAG) is a non-profit organization that provides services for adults age 60 and older. Their offices are located at 101 2nd Street, Point Pleasant, WV, 25550. The MCAG provides transportation for older adults to and from medical appointments. Trips are also provided to local grocery stores.

Mission Statement: "Promoting independence, dignity and well-being for the clients we serve."

Masoi	1 County Action Group, Inc.
Programs:	Transportation, senior nutrition, In-home care
Client Eligibility:	Senior Citizens 60 and Older
Hours/Days of Service:	8:00 AM to 3:00 PM Monday - Friday
Mode of Services:	Door-to-Door Demand Response
Transportation Staff:	1 Part-Time (10%) Director
	1 Part-Time (10%) Assistant
	1 Part-Time (30 hrs./wk.) Driver
	1 Full-Time Driver/Coordinator
Annual Trips Provided:	N/A

Annual Transportation Cost:	\$35,000		
Cost per Passenger Trip	N/A		
Funding Sources for	Donations, Title III-B, Medicaid, Non-Emergency		
Transportation:	Medical Transportation (NEMT), Bureau of Senior		
	Services		

Schedule and Service Area

The transportation service is operated throughout Mason County, WV using three vans, one of which is wheelchair accessible. The hours of transportation are Monday through Friday 8:00 AM to 3:00 PM. Transportation services are provided door to door. Drivers assist passengers as needed, for example, the driver will assist passengers by setting groceries inside the door of their home.

Fare Structure and Eligibility

Standard fares are not charged, however, there is a suggested sliding scale donation based upon income.

Scheduling

Passengers are encouraged to call at least 72 hours in advance to schedule their transportation. If there is room in the schedule, the coordinator will accommodate a trip request made after the 72-hour period.

Coordination

MCAG staff stated there is no public transportation or private taxi operators in Mason County. Prestera provides NEMT transportation services for their clients living in Mason County. The Pleasant Valley Hospital provides transportation from its nursing home and rehabilitation center to the hospital.

When MCAG receives transportation requests they cannot provide, they refer callers to Prestera (if eligible). MCAG also receives referrals for transportation services from the hospital and Prestera.

MCAG drivers are included in driver training that is provided in Jackson County by another agency. The agency would be interested in the joint purchasing of vehicles and equipment, if possible.

Greater coordination among transportation providers and additional service hours would improve the transportation options currently available in Mason County. As mentioned earlier, with few transportation providers in the county, coordinating those services may offer additional transportation options to more people. Meeting with border county transportation providers to devise ways to work together to implement a network of transportation services would be of interest to MCAG staff.

Offering transportation services to the more rural areas of Mason County would open doors for many citizens living in these areas who must rely on family, friends, and neighbors for their transportation needs. It is difficult to provide these services to rural areas that require long distance travel to areas where there are few residents. However, this would provide a link to medical and shopping destinations that is currently unavailable.

Funding

The Mason County Action Group, Inc. received funding from the Federal Transit Administration (FTA) Section 5310 via the West Virginia Department of Transportation, Division of Public Transit to purchase vehicles in the past. Various grant sources, such as Title III-B, Medicaid, and donations support the transportation program.

LOGAN-MINGO AREA MENTAL HEALTH, INC.

Logan-Mingo Area Mental Health, Inc. is a treatment facility in Logan, West Virginia which specializes in mental health and substance abuse services. They provide outpatient options for those who enroll. Agency programs cater to particular demographics, such as adolescents and DUI/DWI offenders. Payment is accepted at this facility through self-payment, Medicaid, Medicare, private health insurance, and military insurance.

The following table provides a summary of Logan-Mingo Area Mental Health's service statistics:

Logan-Mingo Area Mental Health, Inc.				
Programs:	Mental Health Services			
Client Eligibility:	Program Clients Only			
Hours/Days of Service:	7:30 AM 5:30 PM, Monday – Friday			
	Weekends As Needed			
Mode of Services:	Curb-to-Curb Demand Response			
Annual Trips Provided:	87,304			
Annual Transportation Cost:	\$998,000			
Cost per Passenger Trip	\$11.84			

Funding Sources for	Self-Payment, Medicaid, Medicare, Private Health
Transportation:	Insurance, Military Insurance, and Section 5310

Schedule and Service Area

Transportation services are operated in Logan and Mingo Counties. Currently, the agency has ten vehicles, seven of which are wheelchair accessible. The hours of transportation are Monday through Friday 7:30 AM to 5:30 PM and service is provided on weekends as needed. Transportation services are provided curb-to-curb.

Fare Structure and Eligibility

Services are direct billed to the client or are billed to Medicaid, Medicare, and insurance companies. Transportation expenses are included in the consumer's treatment program.

Scheduling

Passengers are required to call 24 hours in advance for a trip that is not a re-occurring trip to and from a program.

Funding

Logan-Mingo Area Mental Health, Inc. receives funding from the Federal Transit Administration Section 5310 Program via the West Virginia Division of Public Transit (DPT) to purchase transportation vehicles and contracted services funding to purchase transportation services for seniors and individuals with disabilities in Logan and Mingo Counties. Other funding sources include self-payment, Medicaid, Medicare, and private or military health insurances.

OTHER TRANSPORTATION STAKEHOLDERS

MTS Ambulance

MTS Ambulance is a private transportation company providing ambulance services to Cabell, Wayne, Lincoln, Mason, Mingo, Putnam, Kanawha, and Boone Counties. Services are available 24 hours a day, 7 days a week utilizing 17 total vehicles. MTS Ambulance employs 60 full-time drivers and 10 part-time drivers. Transportation is available to the public but must be for medical purposes only. MTS is a non-emergency medical transportation (NEMT) provider.

Lincoln County Opportunity Company, Inc.

The Lincoln County Opportunity Company, Inc. is a non-profit agency providing transportation services to seniors, disabled, and low income in Lincoln County. Transportation is for medical purposes, but some shopping and grocery trips are provided if possible. No fare structure is in place,

but donations are encouraged. Lincoln County Opportunity Company, Inc. is a non-emergency medical transportation (NEMT) provider.

H-N-H Taxi

H-N-H Taxi is a private company providing taxi services in Mingo County. Services are available 24 hours a day, 7 days a week. The majority of the trips provided are employment and recreational trips. Transportation is provided utilizing one non-accessible minima and 4 full-time drivers.

Logan Emergency Ambulance Service Authority (L.E.A.S.A.)

The Logan Emergency Ambulance Service Authority was established by the Logan County Commission to meet the need for quality ambulance services in the county. L.E.A.S.A. provides 24 hour, 7 day a week transportation to Logan County residents. Non-emergency medical transports are provided from 8:30 AM to 11:30 PM.

VEHICLE UTILIZATION

From the transportation provider interviews, a vehicle utilization chart was developed to provide an overview of when services are being provided in Region II. Exhibit III.1 outlines the times when vehicles are being utilized and identifies 7:30 AM to 5:00 PM as the core services areas for transportation in the region.

INTERCITY SERVICES

No intercity services or connections are currently provided in Region II.

SUMMARY OF TRANSPORTATION SERVICES

The matrix in Exhibit III.2 shows the available services by county. The matrix identifies public transportation, senior transportation, transportation for individuals with disabilities, and intercity transportation.

Exhibit III.2: Transportation Services

County	Public Transportation	Senior Transportation	Transportation for Individuals with Disabilities	Intercity Transportation
Lincoln	X	X	X	
Logan	X	X	X	
Mason		X	X	
Mingo		X	X	

Exhibit III.3 identifies the organizations that provide transportation in Region II. The list is arranged by county and includes public, private, and non-profit organizations. Within the table the number of vehicles, the types of services, the service area, and funding sources are identified for each provider. In some cases, where information is noted as not available, additional data was not provided by that agency.

There are over 121 passenger transportation vehicles in the study area that are operated by 7 public and non-profit agencies, not including private limousine, intercity, school buses, or taxi companies. The majority of transportation services are available on weekdays between 7:30 AM and 5:00 PM. Weekend and evening transportation is available on a more limited basis. All of the identified vehicles are used for transportation of older adults, people with low incomes, and/or individuals with disabilities, and the general public, many of who are consumers of the organizations identified as transportation stakeholders. School buses are not included in the inventory.

Exhibit III.3

Name	Service Type	Passenger	Service	Service	Hours of	Fleet	Funding
		Eligibility	Area	Description	Service	Information	
Mason County	ty						
Mason County	Human Service	Older Adult	Mason County	Door-to-Door	8:00 AM -	2 Vans	NEMT, Title
Action Group,	Agency	Clients - 60		Demand	3:00 PM,	1 Accessible	III, Donations
Inc.		and older		Response	Monday -	Van	and Other
					Friday		Grants
Prestera	Human Service	Program Trips	Boone, Cabell,	Demand	6:30 AM -	79 Vehicles	Section 5310,
Center for	Agency	and	Clay, Kanawha,	Response	7:00 PM	(4 are	Donations,
Mental		Group Home	Logan, Lincoln,		Monday-	Accessible)	Medicaid,
Health		Services	Mason, Putnam,		Friday		United Way
Services		for Prestera	and Wayne				
		Individuals	Counties				
		with					
		Disabilities					

Name	Service Type	Passenger Eligibility	Service Area	Service Description	Hours of Service	Fleet Information	Funding
Mingo County	,						
Christian Help, Inc. of Mingo County	Human Service Agency	Low Income Persons, Older Adults, and Individuals with Disabilities	Mingo County	Door-to-Door Demand Response	8:00 AM - 5:00 PM Monday - Friday	5 Vehicles (1 Accessible)	Section 5310, Donations, and Other Grants
Logan-Mingo Area Mental Health, Inc.	Human Service Agency	Program Clients	Logan and Mingo Counties	Curb-to-Curb Demand Response	7:30 AM – 5:00 PM Monday – Friday Weekends, As Needed	3 Accessible Buses 4 Accessible Vans 2 Vans 1 Mini Van	Self-Payment, Medicaid, Medicare, Private Health Insurance, Section 5310, and Military Insurance

Name	Service Type	Passenger Eligibility	Service Area	Service Description	Hours of Fleet Service Infor	Fleet Information	Funding
Logan							
PRIDE Community Services, Inc.	Human Service Agency	Older Adult Clients - 60 and Older, Low Income, and Individuals with Disabilities	Logan County	Route Deviated, Door-to-Door Demand Response	8:30 AM - 4:30 PM Monday - Friday	6 Vans (4 are Accessible)	Grants, Donations, Title III-B, Section 5310, and CSBG

Funding		Agency Budget and Medicaid	Passenger Fares, Contract Revenue, Section 5311, State Funds, NEMT, Co. Contributions, Advertising Revenue	Section 5310, Donations, Medicaid, and United Way
Fleet Information		1 Accessible Van	3 Accessible Buses 3 Mini Vans 13 Accessible Vans 1 Jeep	79 Vehicles (4 are Accessible)
Hours of Service		9:00 AM - 3:00 PM Monday- Friday (services provided as directed by program - not daily)	4:15 AM – 6:30 PM Monday- Saturday	6:30 AM – 7:00 PM Monday – Friday
Service Description		Curb-to-Curb Demand Response	Express Routes to Charleston and Huntington and Route- Deviation within Service Area	Demand Response
Service Area		Lincoln County	Lincoln, Logan, and Boone Counties	Boone, Cabell, Clay, Kanawha, Logan, Lincoln, Mason, Putnam, and Wayne Counties
Passenger Eligibility		Center Clients	General Public,	Program Trips and Group Home Services for Prestera Individuals with Disabilities
Service Type	unty	Human Service Agency	Public Transit	Human Service Agency
Name	Lincoln County	Autism Services Center	Tri River Transit Authority	Prestera Center for Mental Health Services

	Time of Day Onerated	
System	AM PM	
Name 3:00 4:00 5:00	6:00 7:00 8:00 9:00 10:00 11:00 12:00 1:00 2:00 3:00 4:00 5:00	9:00 10:00 11:00
	Autism Services Center	- - -
1 2 B20		
2 Backup	Obniction Holy Inc. of Minac Country	
-		
2		
4 ւ		
9		
	Logan-Mingo Area Mental Health, Inc.	
1		
3 2		
7		
22		
9		
7		
8		
	Mason County Action Group, Inc.	
1		
77 00		
0 4		
-	PRIDE Community Services, Inc.	-
1		
2		
w 4		
Back-11n		
Back-up		
	Tri River Transit Authority	-
1		
2		
x 4		
1 10		
9		
8		
9		
11		
12		
13		
14		
15		
01		

### Prosters Center for Mental Health Services Prosters Center for Mental Health Services	1940 1940		Time of Day Operated AM AM		
		Name 3:00 4:00	5.00 + 6.00 + 7.00 + 8.00 + 9.00 + 10.00 + 11.00 + 12.00 + 1.00 + 2.00 + 3.00 + 4.00 + 5.00	8:00 6:00	11:00
1 3 4 5 5 5 5 5 5 5 5 5 5 5 5 5 5 5 5 5 5	1 1 1 1 1 1 1 1 1 1		Prestera Center for Mental Health Services		
	2 2 2 2 2 2 2 2 2 2 2 2 2 2 2 2 2 2 2	1			
2 4 5 6 6 6 6 6 6 6 6 6 6 6 6 6 6 6 6 6 6	No.	7 6			
	25 25 25 25 25 25 25 25 25 25 25 25 25 2	2 4			
10 10 10 10 10 10 10 10 10 10 10 10 10 1	11.10	ት ៤:			
8 4 7 1 1 1 1 1 1 1 1 1 1 1 1 1 1 1 1 1 1	7 11 12 13 14 15 15 15 15 15 15 15	9			
10.10 10.10	11 12 13 14 15 15 15 15 15 15 15	7			
111 112 113 114 115 117 118 119 119 119 119 119 119 119 119 119	1.11 1.	8			
10 10 10 10 10 10 10 10	110 110	6			
1.11 1.12 1.13 1.14 1.15 1.15 1.17 1.17 1.17 1.17 1.17 1.17	11.1 11.1 11.1 11.1 11.1 11.1 11.1 11.	10			
12.2 14.4 15.4 16.6 16.6 16.6 17.6 18.8 18.8 18.8 18.8 18.8 18.8 18.8 18	113 114 115 116 117 118 119 119 119 119 119 119 119	11			
13.5 1.5	11.3 11.5 11.5 11.6 11.7 11.7 11.7 11.7 11.7 11.7 11.7	12			
14 15 16 17 17 18 18 18 18 18 18	114 115 117 118 119 119 119 119 119 119 119 119 119	13			
1	11.5 11.5 11.5 11.5 11.5 11.5 11.5 11.5	14			
1	110 110	15			
18 18 18 18 18 18 18 18	11 12 13 14 15 15 15 15 15 15 15	16			
18 19 19 19 19 19 19 19	118	17			
1	10 10 10 10 10 10 10 10	18			
1	220	19			
2.2.1	2.21 2.22 2.23 2.24 2.24 2.25 2.25 2.25 2.25 2.25 2.25	20			
225 25 26 27 28 28 28 28 28 28 28 28 28 28 28 28 28	2.2. 2.4. 2.5. 2.5. 2.6. 2.7. 2.7. 2.8. 2.8. 2.8. 2.8. 2.8. 2.8	21			
2.3 2.5 2.5 2.6 2.7 2.8 3.1 3.1 3.1 3.3 3.3 3.4 4.2 4.3 4.4 4.4 4.4 4.4 4.5 4.5 4.6 4.7 4.8 4.8 4.8 4.8 4.8 4.8 4.8 4.8	2.3 2.2 2.2 2.2 2.2 2.3 2.3 3.3 3	22			
2.4 2.5 2.7 2.8 3.0 3.1 3.3 3.3 3.4 3.4 3.4 3.4 3.5 3.5 3.6 3.7 3.8 3.8 3.8 3.8 3.8 3.8 3.8 3.8	2.54 2.25 2.27 2.30 3.30 3.31 3.41 4.42 4.43 4.44 4.44 4.45	23			
2.55 2.77 2.88 3.31 3.31 3.32 3.33 3.34 4.41 4.41 4.42 4.43 4.44 4.45	255 276 287 398 398 398 398 400 401 402 403 404 404 405 406 407 408 409 409 409 409 409 409 409 409	24			
228 229 230 331 332 333 344 444 444 444 444 444	25 26 31 32 33 33 34 34 40 41 41 42 44 44 44 44 44 44 44 44 44	25			
2.27 2.29 3.31 3.31 3.32 3.33 3.34 3.34 3.35 3.45 3.45 3.40	287 293 31 31 32 32 33 44 40 41 42 42 43 44 44 45 46 47 48	26			
228 330 341 351 352 353 353 364 374 471 471 474 474 474 475	28 30 31 32 33 34 34 35 36 37 38 39 40 41 41 42 43 44 44 44 45 46 47 48 48 48 48 48 48 48 48 48 48	27			
2.29 3.30 3.31 3.32 3.33 3.34 3.35 3.36 3.37 3.37 3.37 3.37 3.37 3.37 3.37	29 31 31 32 33 34 35 35 36 37 37 38 38 39 40 41 41 41 42 44 44 45 46 47 48	28			
33 3 3 3 3 3 3 3 3 3 3 3 3 3 3 3 3 3 3	30 31 32 33 34 35 36 37 40 41 41 42 43 44 44 44 45 46 47 48 48 48 48 48 48 48 48 48 48	29			
33	31 32 33 34 35 36 37 38 38 39 40 40 41 41 42 43 44 44 44 44 44 44 44 44 44	30			
33.3 33.4 34.4 35.4 36.4 37.4 38.6 39.6	3.2 3.3 3.4 3.5 3.6 3.7 3.8 3.9 4.0 4.1 4.1 4.1 4.2 4.2 4.3 4.4 4.4 4.4 4.4 4.4 4.4 4.5 4.6 4.7 4.8 4.8 4.9 4.0 4.0 4.0 4.0 4.0 4.0 4.0 4.0	31			
33	33 34 35 36 37 38 39 39 40 41 41 42 43 44 44 44 45 46 47 48 48 49 40 40 41 41 41 42 43 44 44 44 45 46 47 48 48 48 48 48 48 48 48 48 48	32			
33	34 35 36 37 38 39 40 41 42 42 43 44 45 46 47 47 48	33			
35	35 8 8 8 8 8 8 8 8 8	34			
336 337 338 339 340 341 341 341 341 341 341 341 341 341 341	36 37 38 39 40 41 41 42 43 44 44 45 46 47 48 48 49 40 41 41 42 43 44 44 44 44 45 46 47 47 48 48 48 48 48 48 48 48 48 48	35			
337 38 38 38 39 44 40 41 41 41 41 41 41 41 41 41 41 41 41 41	37 38 39 40 41 41 42 43 44 45 46 47 48 48 48 48 49 40 41 41 42 43 44 44 45 46 47 48 48 48 48 48 48 48 48 48 48	36			
38 39 39 44 40 41 41 42 43 44 44 44 44 44 44 44 44 44 44 44 44	$\begin{array}{c ccccccccccccccccccccccccccccccccccc$	37			
339 440 441 442 443 444 444 445 445 445 446 446 446 447 447 447 448 448 448 448 448 448 448	$ \begin{array}{c cccccccccccccccccccccccccccccccc$	38			
440 441 442 443 444 445 445 445 446 446 447 447 448	40 41 41 42 43 44 43 44 45 45 45 46 47 48 48 48 48 49 49 49 49 49 49 49 49	36			
441 442 443 445 445 445 446 447 447 448 448	41 42 43 44 44 45 44 45 46 47	40			
442 443 445 45 466 47	4.2 4.3 4.4 4.5 4.6 4.7 4.8	41			
444	43 44 45 46 47 48	42			
444 45 46 47	44 45 46 47 48	43			
45	45 46 47 47	44			
446	46 47 48	45			
47	47	46			
18	48	47			
		48			

		0																								
		11:00																								\dashv
																										Ħ
		10:00																								H
		00:6																								
		9:6																								
		8:00																								_
		7:00																								
		00:9																								
	PM																									
		2:00																								
		-																								
		4:00																								
		3:00																								
pa																										
erat		2:00																								
1y O p		1:00																								
of Da																										
Time of Day Operated		12:00																								
I		0 1																								
		11:0																								
		10:00 11:00																								
		10:(
		00:6																								
		6																								
		7:00 8:00																								
	AM	00																								
						_	_																			
		00:9																								\dashv
																										\dashv
		2:00																								\exists
		4:00																								
																										\sqcup
		3:00				_	_																			\dashv
	ш		49	20	51	52	53	54	22	26	22	28	29	09	61	62	63	64	9	99	29	89	69	20	71	72
	System	Name																								
	S.																									



INTRODUCTION

This chapter provides documentation of the needs assessment and gaps analysis procedures that were conducted for the planning process. Needs assessment activities were targeted to the general public through a public survey process. The general public, organizations that serve individuals with disabilities, older adults, and people with low incomes, and the clients of those organizations were invited to participate in two public meetings facilitated during the planning process. Outreach activities included the following:

- Two general public and stakeholder meetings advertised through mail, email, word-of-mouth, meetings, and newspaper announcements:
 - o September 17, 2014 at Tri River Transit
 - o November 7, 2014 at Tri River Transit
- Standardized interviews with stakeholders to update inventory data and information about unmet needs and changes in service since the previous coordination plan.
- Public surveys available at public libraries in each county and on-line. The public survey opportunity was also advertised in newspaper announcements.

PUBLIC AND STAKEHOLDER INVOLVEMENT

Public and Stakeholder Meetings

Thirty-eight individuals representing public, private, non-profit, and faith-based organizations were invited to attend the meetings. Meetings were also announced in local newspapers. Seven organizations attended the workshops. Participants included public transportation providers, human service agencies, and planning organizations. Organizations represented at the meetings are listed below:

- ◆ PRIDE Community Services, Inc.
- Prestera Center for Mental Health Services
- ♦ Tri River Transit Authority
- ♦ Christian Help, Inc. of Mingo County
- ♦ Logan-Mingo Area Mental Health, Inc.
- ♦ Mason County Action Group, Inc.
- West Virginia Department of Transportation, Division of Public Transit

During the first meeting, the facilitator dedicated a portion of the time to defining coordinated transportation and explaining its potential benefits. Basic coordinated transportation aspects were outlined for stakeholders who were becoming involved for the first time, as well as a discussion of

the successful results and challenges experienced during and after the 2011 Coordinated Public Transit-Human Services Transportation Plan.

Following the introductory presentation, the workshop members were asked to identify unmet transportation needs, gaps in service, and mobility issues for Lincoln, Logan, Mason, and Mingo Counties. Discussions focused on transportation for the general public, including older adults, individuals with disabilities, and people with low incomes. Participants were asked to identify unmet transportation needs, progress since the previous plan was developed, and new goals to meet the identified needs. Transportation unmet needs, gaps, duplications, and challenges discussed during the meeting are included in the summary of unmet needs and gaps in services.

Public Survey

In addition to the local meetings which were advertised and open to the public, the study also included distribution of surveys at each County Public Library and online. Paper surveys were available for a minimum of two months. Online surveys were available for six months. The survey opportunity was advertised through announcements at local libraries and postings in local newspapers. A copy of the public survey questions is provided in the Appendix.

In total, 31 individuals from Region II participated in the public survey.

Table IV.1: Public Survey Results Summary

Topic)	County	
	Lincoln	Logan	Mason	Mingo
Total Surveys Received by County:	0	6	0	22
How do you manage your				
Drive your own car	N/A	22%	N/A	%89
Walk or ride a bicycle	N/A	11%	N/A	%6
Ride with family or friends	N/A	44%	N/A	14%
Use an agency transportation	N/A	22%	N/A	%6
service				
Use public transportation	N/A	11%	N/A	5%
What do you need but cannot do				
because you do not have				
transportation?				
Go to Work	N/A	%0	N/A	14%
Go to Medical Appointments	N/A	%98	N/A	29%
Shop to Feed Yourself or Family	N/A	71%	N/A	19%
Go to School (Vocational or College)	N/A	14%	N/A	19%
Do Errands (Shopping or Other)	N/A	14%	N/A	24%
Go to Appointments	N/A	21%	N/A	19%
Attend Social Outings	N/A	%25	N/A	%29
Attend Sunday Religious Functions	N/A	21%	N/A	14%
Do you have any transportation Limitations?				
No	N/A	22%	N/A	63%
Yes. Need access to wheelchair	N/A	33%	N/A	%0
accessible vehicles				

Topic		O	County	
	Lincoln	Logan	Mason	Mingo
Is there someone with a disability in				
your nousenoid that limits his or her mobility?				
No	N/A	26%	N/A	52%
Yes	N/A	44%	N/A	48%
Would you utilize any of the				
following resources for updates on				
this topic in the future?				
Twitter	N/A	%0	N/A	13%
Facebook	N/A	100%	N/A	75%
WV Department of	N/A	20%	N/A	13%
Transportation/DPT				
Local Agency or Transit System	N/A	%0	N/A	%0
Website				
Text Messages	N/A	%0	N/A	13%
Email	N/A	%0	N/A	%0
Other Social Media	N/A	%0	N/A	13%

Table IV.2: Demographic Breakdown of Survey Results

Topic		OO	County	
	Lincoln	Logan	Mason	Mingo
Total Surveys Received by County:	0	6	0	22
Age				
Under Age 15	N/A	%0	N/A	%0
15 – 24 Years	N/A	%0	N/A	14%
25 – 64 Years	N/A	33%	N/A	20%
65 Years or Older	N/A	67%	N/A	36%
Which of the following best				
represents your heritage?				
White (non-Hispanic)	N/A	100%	N/A	100%
Black or African American	N/A	%0	N/A	%0
Latino or Hispanic	N/A	0%	N/A	%0
East Asian or Asian American	N/A	%0	N/A	%0
South Asian or Indiana American	N/A	%0	N/A	%0
Middle Eastern or Arab American	N/A	0%	N/A	%0
Native American or Alaska Native	N/A	0%	N/A	%0
Approximate Annual Household				
Income				
Less than \$10,000	N/A	0%	N/A	26%
\$10,000 - \$15,000	N/A	26%	N/A	36%
\$15,000 - \$20,000	N/A	%0	N/A	%0
\$20,000 - \$30,000	N/A	44%	N/A	2%

Topic		Co	County	
	Lincoln	Logan	Mason	Mingo
\$30,000 - \$40,000	N/A	%0	N/A	%0
\$50,000 - \$60,000	N/A	%0	N/A	%0
\$60,000 - \$85,000	N/A	%0	N/A	%0
\$85,000 or More	N/A	%0	N/A	%0
Is English your primary language?				
Yes	N/A	100%	N/A	100%
No	N/A	0%	N/A	0%

Summary of Unmet Needs and Gaps in Services

In each county, there is a substantial need for transportation to/from life-sustaining services.

- None of the counties in Region II are able to meet demand for transportation requests for recurring medical, education, and employment trips that involve multiple travel days each week.
- In all counties of Region II, transportation after medical procedures and upon release from the hospital is needed. These trips are a challenge for transportation providers to schedule because: (1) they are short-notice trip requests; and (2) drivers are not trained as Emergency Medical Technicians (EMTs) and often the riders need assistance and/or medical help.
- Transportation options suitable for frail individuals are needed in all counties because these individuals cannot tolerate the long-distance travel and long wait times for pick-ups which are a common part of rural demand-response transportation services.
- ♦ Attendants or escorts are needed to assist some riders from place to place within the facility and then back to the door to ride the transit vehicles.
- ♦ Accessible vehicles, both replacement and expansion, are needed throughout the region. Replacement vehicles are needed to help agencies control maintenance and operating costs, while also ensuring a safe ride. Expansion vehicles are needed so that providers can meet the demand for transportation and/or expand the level of service offered.
- Expanded and extended transportation operating schedules and service areas are needed to enable low income individuals, individuals with disabilities, and those who are under the age of 60 to have access to work, recreation, and other activities.
- Weekend transportation and extended service hours are needed for dialysis and other medical transportation.
- All counties need more service provided to rural areas and to the outlying areas of each county for employment, shopping, and medical appointments.
- More connections are needed between neighboring counties and from rural areas to more populated areas.
- On-demand service is needed for appointments or emergencies for which an individual cannot plan ahead.
- Additional qualified transportation employees are needed.
- Additional public and elderly transportation options are needed in Mingo County.
- More frequent driver training opportunities are needed in Logan and Mingo Counties.

- ♦ Additional resources to provide long-distance medical trips are needed.
- A central location is needed for information on non-emergency medical transportation providers.
- ♦ Additional runs of existing transportation routes are needed in order to prevent excessive wait times for trips.
- A central location for the public to call for transportation information is needed to improve the public's knowledge of what is available to them.
- More appropriately sized vehicles are needed.

In the second regional meeting on November 7, 2014, participants focused on prioritization of transportation goals and refinement of implementation objectives and strategies to address those goals over a four-year planning period. The results of that discussion are included in the Goals and Priorities Chapter of this plan.

Coordinated Transportation Challenges

- ◆ Limited funding and operating revenue were considered to be the primary challenges to addressing the needs identified during this planning process. Transportation providers, in particular, indicated that they would be willing to work together to implement solutions to limited transportation options for medical, employment, education, and any other purpose, if additional funding were available to expand and enhance their current levels of service. Additional funding is essential to increasing coordinated efforts for long distance medical trips.
- ◆ The Medicaid brokerage system is proving to be a challenge to providers. Many providers in Region II have opted not to establish agreements with the Medicaid broker. The providers that have opted to provide Medicaid transportation such as Tri River Transit and Prestera have encountered scheduling and communication issues with the broker.
- Some transportation providers in the region are only able to provide services to their own agency clients. These eligibility requirements often exclude many sectors of the public which are in need of transportation.
- Region II is a very rural area resulting in low productivity and low cost-effectiveness. Many of the rural roads are narrow, curvy and have multiple inclines making them difficult to navigate with larger vehicles.

COORDINATED TRANSPORTATION PRIORITIES AND GOALS

PROGRESS SINCE 2011 COORDINATION PLAN

Since the 2011 Coordinated Public Transit-Human Services Transportation Plan Update, communication among partners has improved slightly. Transportation services to the region have increased due to the expansion of services offered by Tri River Transit and Christian Help of Mingo County volunteer transportation program.

While Region II should be commended for their accomplishments, recurring unmet needs still stand. Limited trip sharing occurs between agencies and counties, often due to the distance that must be traveled among counties. Consistent employment transportation and long distance medical transportation are still an unmet need going forward.

Moving forward, Region II will focus on decreasing transportation unmet needs and gaps by eliminating eligibility requirements and by planning and coordinating transportation to underserved areas and populations.

UPDATED COORDINATED TRANSPORTATION GOALS - 2015 THROUGH 2019

The general concept of coordination for the counties in Region II has support from local human service agencies, senior centers, and public transportation providers. Bringing new levels of coordination into reality, however, will require these supporters to take action. By coordinating the existing resources and implementing new projects that will fill the identified unmet needs and gaps in service, stakeholders can improve access to jobs, education, and medical appointments and treatments. Coordinated transportation may not reduce the cost of operating transportation, but it is likely to result in more transportation options within the limits of the existing financial resources and improvement of the overall quality of life for the people who live in the region and the state.

Opportunities for improving transportation services must nurture a trusting relationship between participating organizations by clarifying objectives and costs, ultimately guiding the participants toward a more coordinated approach to transportation and mobility throughout the counties, the region, and the state. Furthermore, one organization or a team of organizations must take the lead by implementing coordinated transportation activities and accomplishing the goals stated in this plan and any future amendments.

In addition to the goals listed individually in the plan, the Region II participants would like to see the West Virginia DOT/DPT keep enhancements and expansions of the Section 5310 program as a goal. This includes purchasing replacement and expansion vans, communication equipment, and the purchase of transportation services under the contracted services program.

Six goals are listed below. Each goal and priority is supported by the input provided by participating stakeholders, including the general public, public transportation providers, local stakeholders, the WV DOT/DPT, and participating human service agencies and senior centers. The goals are not listed in order of priority, but the priority level is assigned to sub-categories within each goal.

Goals identified in this chapter must align with the identified unmet transportation needs and gaps in services for the geographic area included in this plan. Requests for funding through the programs encompassed in MAP-21 or future reauthorizations must align with the goals and strategies identified in this chapter. Additional goals or strategies may be added through an amendment to this plan. Furthermore, organizations that did not have an opportunity to participate in this plan may be added through an amendment. Plan amendments may be facilitated at the regional level; however, West Virginia DOT/DPT has the authority to override regional decisions regarding addition of goals or participants to the plan.

Table V.1 on the following page provides a matrix relating each goal to the identified unmet transportation needs and gaps in service. A description of each goal and the identified unmet needs that correspond to the goals is provided in the paragraphs that follow the matrix.

Table V.1: Goals and Needs Matrix

		Catego	Categories of Unmet Transportation Needs/Gaps	ransportat	ion Needs/Ga	sd	
Goals	Access to Transportation (Geographic)	Medical Transportation	Appropriate Vehicle Fleet	Service Hours	Passenger Eligibility	Information Dissemination	Driver and Aide Training
Goal #1 Improve Communication Among Public Transportation Providers, Non- Profits, and For-	×	×	×	×	×	X	×
Goal # 2 Provide Additional Transportation Options in the Region and Beyond	X	X	X	X	X		
Goal #3 Ensure Vehicles Are Appropriately Sized to Meet Consumers' Needs			X				
Goal #4 Establish an Affiliation and/or Membership with Statewide Transit Organizations						×	

Goal #5 Remove						
the Barriers of						
Eligibility,	×	×	×	×	×	
Accessibility, &						
Affordability						
Goal #6 Central						×
Trip Coordination	×		×	×		\$
Center						

Goal #1: Improve Communication Among Public Transportation Providers, Non-Profits, and For-Profits.

Objectives:

- Provide an easy method for transportation stakeholders to discuss issues and communicate important information that will improve access to the transportation network in each county, the region, and beyond the region. Communication will also provide a tool for sharing strategies to reduce administrative costs such as those associated with hiring employees, training, and creating/updating policies.
- Increase awareness of available transportation services and unmet needs.
- ♦ Increase funding opportunities.

Goal #2: Provide Additional Transportation Options in the Region and Beyond.

Objectives:

- ♦ Improve access to transportation in rural areas.
- Provide connections to community resources for people in rural areas.
- Provide employment transportation from rural areas to more populated areas.
- Provide extended service hours, days, and areas to better service transportation disadvantaged populations.
- Fill the identified transportation gaps.
- Operate accessible vehicles in each county to improve and expand access by individuals with disabilities and older adults.
- Reduce eligibility restrictions to increase access for people under age 60 and individuals without disabilities.
- Provide the necessary assistance to frail, disabled, and individuals with memory issues needing assistance when human service agency and public transportation and agencies cannot afford to provide that level of care.
- Expand Section 5310 or Section 5311 transportation in Mingo County.

Goal #3: Ensure Vehicles Are Appropriately Sized to Meet Consumers' Needs.

Objectives:

- Secure vehicles that will allow for safe and efficient transportation of consumers.
- Ensure availability of accessible vehicles in each area of the region.

Goal #4: Establish an Affiliation/Membership with Statewide Transit Organizations.

Objectives:

- ♦ Increase awareness of unmet transit needs and barriers to transportation throughout Region II and the state.
- Utilize the influence and voice of the statewide organization to make positive funding and legislative change for rural transit.

<u>Goal #5</u>: Remove the Barriers of Eligibility, Accessibility, and Affordability from Transportation.

Objectives:

- Open additional transportation options for individuals with low-incomes who do not meet the eligibility requirements of human service agency programs. These individuals often 'fall through the cracks' of the transportation network in each county and are left with few or no mobility options.
- Procure both new and replacement wheelchair accessible vehicles throughout the region to sustain or improve the level and quality of transportation services. A planned and coordinated asset management program will be useful in ensuring transportation providers receive vehicles in a timely manner.

Goal #6: Establish a Central Trip Coordination Center for All Transportation Providers in the Region.

Objectives:

- Implement methods for sharing trip and travel patterns among providers to reduce unnecessary duplications and plan for future service changes.
- Coordinate transportation services, transfer points, and shared rides.
- Establish one, centralized place for the public to get information on all transportation services in each county to improve awareness of mobility options.

GOALS AND STRATEGIES

Goals, objectives, and implementation strategies are offered in this report as a guideline for local/regional leaders in the coordinated transportation effort as well as the specific organizations that provide or purchase transportation.

Administrative amendments to the plan are possible should new opportunities or stakeholder organizations present themselves after it is adopted. If amendments cannot be resolved at the local/regional level, parties may appeal to the West Virginia DOT/DPT. Appeals to the DOT/DPT must be made only if an issue cannot be resolved at the local level.

The Coordination Strategies section in the following chapter offers a detailed description of strategies, implementation timeframes, responsible party(ies), performance measure(s), and priority for implementation of each of the above noted goals. The implementation timeframes/milestones are defined as follows:

- 1. Immediate Implementation (6 mos. to 1 Year)
- 2. Near-Term Implementation (1 to 2 Years)
- 3. Mid-Term Implementation (2 to 3 Years)
- 4. Long-Term Implementation (3 to 4+Years)

ACTION STEPS

Goal #1: Improve Communication Among Public Transportation Providers, Non-Profits, and For-Profits.

Action Steps:

Step 1: Establish a regional Transportation Advisory Board (TAB) with quarterly meetings.

Create a forum to continue the discussion about unmet transportation needs, gaps in services, and approaches to improve mobility options. It is vital that a coalition of organizations representing the transportation and quality of life interests of older adults, individuals with disabilities, people with low incomes, and the general public is created to fill the leadership role for coordination in the region. The TAB should establish annual coordinated transportation goals and objectives that are monitored, at least quarterly, throughout the year. If any goal appears to be faltering, the TAB can review the situation and work together to get it back on track or work together to adjust the goal.

Step 2: Create a secure Facebook, or similar online page. Creation of this type of on-line media could be a useful tool in addition to face-to-face regional TAB coordination meetings, and could promote on-going information sharing, providing a forum to answer questions and share successes and challenges with other participating stakeholder organizations in the region. Face-to-face meetings are beneficial and should remain a goal. However, the realities are that all stakeholders have busy schedules and it is sometimes difficult to bring everyone together. At times, meeting or talking via secure on-line pages is an appropriate alternative to in-person meetings.

Action	Responsible Parties	Priority	Outcomes or Performance
Steps		Level	Measures
Step 1:	Section 5310 and	Near-	 Formation of a Regional TAB.
Regional	5311 transportation	Term and	 Tasks are assigned to participants
TAB	providers	On-going	and moved toward implementation.
			 Number of TAB meetings.
Step 2:	Regional TAB	Near-	 Secure Facebook, or similar, page is
Social	participants	Term and	created.
Media		On-going	 Number of agencies participating.
			 Number of issues addressed,
			questions answered,
			successes/challenges shared, etc.
			 Positive feedback from participants
			about usefulness of the page.

Goal #2: Provide Additional Transportation Options in the Region and Beyond.

Action Steps:

Step 1: Coordinate and/or contract with other area providers. Section 5310 providers will seek to coordinate with or provide contract services to other providers to secure the necessary 20% local match for Section 5310 funding for contracted service/purchase of transportation service.

Step 2: Encourage involvement of local employers. Section 5310 and Section 5311 providers will negotiate with local employers to encourage them to supplement the cost of transportation for employees using public transit. Providers will offer advertising to employers in exchange for providing funds. Funds acquired from employers can be used as local match.

Step 3: Negotiate with local and regional healthcare professionals. Transportation providers will negotiate with local and regional medical facilities or groups of doctors in order to come to an understanding of the operating hours and service limitations faced by transportation providers.

Step 4: Coordinate and/or contract with private providers. Explore the possibility of creating a Memorandum of Understanding agreement with private providers, such as taxi companies, to provide the most cost-effective transportation during the extended hours and days needed.

Action	Responsible Parties	Priority	Outcomes or Performance
Steps		Level	Measures
Step 1: Coordinate with Other Providers	Section 5310 providers	Mid-Term	 Specialized transportation providers secure the necessary local match for Section 5310 grants. Number of trips provided by specialized transportation providers during the new hours and days of service for the general public, people with disabilities, older adults, and individuals with low income. Number of trips for purposes that meet the identified needs.
Step 2: Employers	Public and/or human service agency providers	Immediate	 Public and specialized transportation providers secure the match required for eligibility for more federal funding. Number of trips provided for employment purposes per year. Decrease in level of unmet demand for employment trips.

Step 3: Medical Professionals	Public and/or human service agency providers	Immediate	 Number of medical professionals/facilities contacted and information presented. Number of additional trips provided as a result of negotiated
			trip/appointment times. Number of additional passengers serviced as a result of negotiated trip/appointment times.
Step 4: Private Providers	Public and/or human service agency providers; private providers	Long Term	 Number of trips per month/year provided for purposes that meet the identified needs. Number of wheelchair accessible vehicles available and used by private taxi providers under the MOU(s).

Goal #3: Ensure Vehicles Are Appropriately Sized to Meet Consumers' Needs.

Action Steps:

<u>Step 1: Purchase Section 5310 replacement vehicles.</u> Transportation providers will purchase replacement vehicles through the Section 5310 Program which have wheelchair and ambulatory accessibility.

Step 2: Develop a regional or multi-county vehicle replacement and expansion plan.

Transportation providers will contribute to a regional vehicle replacement and expansion plan, which will aim to provide the vehicles necessary to achieve the goals and strategies outlined in this plan.

Action Steps	Responsible Parties	Priority Level	Outcomes or Performance Measures
Step 1: Replacement Vehicles	Section 5310 and 5311 transportation providers	Immediate	 Number of accessible vehicles added to the fleet. Ratio of fleet accessibility is increased.
Step 2: Vehicle Replacement and Expansion Plan	Section 5310 and 5311 transportation providers	Immediate	 Number of vehicles in regional fleet is increased. Age of vehicles in regional fleet is decreased. Percentage of capacity increase.

Goal #4: Establish an Affiliation/Membership with Statewide Transit Organizations.

Action Steps:

Step 1: Join State Associations and Taxi Associations.

The benefits of access to resources and strengthening the network among transportation providers and human service agencies can lead to significant improvements to transportation service operations as well as policy compliance, and shared staff training and/or administrative practices. Joining not only transit associations but also associations that serve transit disadvantaged individuals such as aging adults and individuals with disabilities will help to expand the awareness of unmet transportation needs and gaps in services. Networking in this manner will also improve opportunities for legislative change.

Action	Responsible Parties	Priority	Outcomes or Performance
Steps		Level	Measures
Step 1: Join Associations	Transportation Providers and Agency Directors	Long-Term	 Number of local organizations represented in associations. Number of times transportation is added to discussions and agendas for associations that are not transit-centric. Legislative impact is measured in terms of additional funding or revised policies pertaining to tripsharing and coordinated transportation.

Goal #5: Remove the Barriers of Eligibility, Accessibility, and Affordability from Transportation.

Action Steps:

Step 1: Change public perception of public transit. It is common in rural areas for the public to perceive transportation as having eligibility requirements and therefore not open to them. Public transportation providers will advertise that the services provided are open to the public in an effort to reduce the unmet need for young adult transportation.

Step 2: Decrease eligibility limitations. Section 5310 transportation providers will review agency policies and regulations to determine if eligibility restrictions can be lifted or lessened to allow more of the public to benefit from the services provided.

Action Steps	Responsible Parties	Priority	Outcomes or Performance
		Level	Measures
Step 1: Change Public Perception	Public transportation providers	Immediate	 Increased advertising and interaction with the public. Percentage of increase in ridership. Percentage of decrease in unmet needs outlined in this plan. Trips per hour. Positive input from the community as measured by periodic public surveys, etc.
Step 2: Decrease Eligibility Limitations	All transportation providers	Immediate	 Percentage of increase in ridership. Percentage of decrease in unmet needs outlined in this plan. Increase in trips per hour.

Goal #6: Establish a Central Trip Coordination Center for All Transportation Providers in the Region.

Action Steps:

<u>Step 1: Establish a central trip coordination center for all transportation providers.</u> A centralized point of contact to assist transportation providers with assigning trips to the most

appropriate local transportation provider would be implemented. The center would be staffed with a Mobility Manager. The Mobility Manager would focus on addressing the unmet transportation needs and gaps in services through improved trip coordination and efforts to implement the necessary new services (e.g., volunteers, PCAs, use of private taxi services). The Mobility Manager will also assist with outreach and education to the community.

Action	Responsible Parties	Priority	Outcomes or Performance Measures
Steps		Level	
Step 1:	All coordinated	Near-Term	 Central trip coordination center is
Central Trip	transportation		established.
Coordination	stakeholders. A single		 20 percent of the cost of hiring and
Center	agency will need to take		managing a Mobility Manager is
	the lead in establishing		secured through matching funds.
	the center and hiring		Matching funds may come from any
	the Mobility Manager.		non U.S. DOT funding source.
			(Mobility Management is
			considered a capital expense and is
			eligible for 80% Federal funding.)

		27.1.11. 27. 1.1
	•	Mobility Manager develops new
		beneficial transportation programs.
	•	Number of trips coordinated among
		providers increases.
	•	Community is satisfied with
		Mobility Management duties and
		accomplishments (based on survey
		feedback – survey administered by
		transportation stakeholders).

POTENTIAL FUNDING SCENARIOS

Continuation of current transportation funding from Federal, State, and local transportation services is important for sustaining the existing level of services. Operating dollars provided through the Federal Transportation Administration (FTA) 5311 program require a 50 percent local match. Capital funding from this program and from the Section 5310 program requires a 20 percent local match as does Section 5310 funding for contracted services/purchase of transportation services. It is noted that Mobility Management is considered a capital expense and is eligible for Federal funding at 80 percent. Local match for operating and capital expenses may be derived from any non-U.S. Department of Transportation program, including Federal, State, and local programs and contributions.

Additional funding will be needed for service expansions that cannot be achieved through coordinated transportation efforts with existing resources.

conclusions Clusions

Inventory results indicate that there are transportation operators that serve older adults and individuals with disabilities throughout each county in the region. However, resources for public and intercity transportation are more limited. A coordinated approach involving public, private, and human service agency providers would help to lessen capacity restraints, thereby reducing gaps.

Additionally, human service agency transportation providers are encouraged to consider the impact and possibility of working with private transportation providers through contractual agreements as a cost-effective manner to expand the service area and days/hours for public transportation.

Continued participation in the effort through an active Regional Transportation Advisory Committee/Transit Advisory Board (TAB) is recommended. Also recommended is participation in statewide transit groups to facilitate information sharing and networking.

Additional recommended actions, such as expanding hours of service and acquiring additional vehicles, will require additional funding. That funding may come from a combination of Federal, State, and local dollars. Local support could come from a combination of all participating agencies contributing a small portion to the local match requirement.

To enable success, there must be a level of flexibility to respond to changes. As circumstances change, this HSTP Update may be amended at the regional level; however, West Virginia DOT/DPT has the authority to override regional decisions regarding the addition of goals or participants to the plan. Requests for funding through the programs encompassed in MAP-21 must align with the unmet needs and goals identified in this report. Additional goals or strategies may be added through an amendment to this plan. Organizations that did not have an opportunity to participate in this plan may be added through an amendment.





West Virginia Region II **Coordinated Public Transit-Human Services Transportation Plan Update - Appendix**

Prepared for the State of West Virginia **Department of Transportation, Division of Public Transit**

August, 2015




Table of Contents

Appendix B: Signatures of Adoption

Appendix A:

Outreach Summary Check Sheet	A-1
Newspaper Announcements Meeting 1 and 2	A-3
Contact List	A-5
Invitations and Flyers	A-6
Meeting 1 and 2 Sign-In Sheets	A-12
Meeting 1 and 2 Presentations	A-15
Public Survey	A-32

Focus Group

□Flyers or Brochures in

Stakeholder and General Public Meetings Date: Meeting 9/17/2014 Meeting 2: 11/7/2014 Location: TriRiver Transit Location: TriRiver Transit **Invitations Distributed** ☑U.S. Mail: Meeting 1: 08/22/2014 Meeting 2: 10/14/2014 ☑Email: Invitations emailed to Section 5310 and Section 5311 recipients □Web Posting: Mewspaper Notice: Wayne County News, Williamson Daily News, Point Pleasant Register, Lincoln Journal, Logan Banner, and Herald-Dispatch □Radio/TV PSAs: □Other: ☑ Distributed in local community/senior centers, etc. ☑Information was provided in alternative formats, upon request. ☑Events were open to all individuals, including hearing impaired. ☑Information was provided in alternative formats, upon request. ☑Interpreters provided, upon request. Number of Attendees (by location & date): Meeting 1: 6 Meeting 2: 9 ☑Invitation letter and mailing list attached. ☑Copies of flyers, brochures, etc. ☑Copy of Public Notice from each newspaper in which it appeared ☑Copy of email invitation and mailing list attached. ☑Sign-in Sheets attached. □Copy of web posting (if available) ☑Focus Group Summary Included in Report **Surveys** Date(s) Surveys Were Distributed: □U.S. Mail **☑**Web Posting □E-mail Upon request ☑Other (please specify): Announced at meetings and posted at Public Libraries □Newspaper Notice: □Radio/TV PSAs: ☑Distributed in local community/senior centers, etc. ☑Information was provided in alternative formats, upon request. Number of Surveys Distributed: 50 paper (approximately) and also available on-line Number of Surveys Returned: 31 **Other Outreach Efforts**

☑Senior Centers
□Community Centers
□City/County Offices
☑Other: Public Libraries in each county
☑Teleconferences – Consultants called organizations to request follow-up information. Organizations that did not participate, but major transportation providers, were contacted by telephone to verify that they received the invitation/meeting notice.
□Miscellaneous Meetings, Conferences, etc.:
If other activities include meetings, conferences, etc., please indicate the following information for each event:

MEETING 1 NEWSPAPER NOTICE

The West Virginia Division of Public Transit is conducting a regional coordinated public transit-human services transportation plan meeting for Lincoln, Logan, Mason, and Mingo Counties. The meeting will be on **September 17**, **2014**, **10:00 AM to 12:00 PM at TriRiver Transit**, **753 Marconi Dr.**, **Hamlin**, **WV 25523**. The agenda includes a discussion of the content of the current plan, unmet transportation needs, existing coordination efforts, and an action plan for improving coordination efforts in the region over the next 4 years. The public is strongly encouraged to attend. Please also complete the public survey at https://www.surveymonkey.com/s/WVMOBILITY or at your local library. Agencies who receive or intend to receive funding under the Federal Transit Administration Section 5310 Program must participate in coordination planning. RSVP by September 16 to (800)684-1458. Light refreshments served. Facility is accessible. If language translation or transportation to the meeting are needed, please call in advance.

MEETING 2 NEWSPAPER NOTICE

The West Virginia Division of Public Transit is conducting a regional coordinated public transit-human services transportation plan meeting for Lincoln, Logan, Mason, and Mingo Counties. The meeting will be on November 7, 2014, 10:00 AM to 12:00 PM at TriRiver Transit, 753

Marconi Dr., Hamlin, WV 25523. The agenda includes a discussion of the content of the current plan, unmet transportation needs, existing coordination efforts, and an action plan for improving coordination efforts in the region over the next 4 years. The public is strongly encouraged to attend. Please also complete the public survey at https://www.surveymonkey.com/s/WVMOBILITY or at your local library. Agencies who receive or intend to receive funding under the Federal Transit Administration Section 5310 Program must participate in coordination planning. RSVP by November 6 to (800)684-1458. Light refreshments served. Facility is accessible. If language translation or transportation to the meeting are needed, please call in advance.

Region II Contact List

Contact	Авенси	Phone	Address	City	State	Zin
	American Cancer Society		1700 MacCorkle Ave., SE, 3rd Floor	Charleston		25314
John Woodall, Guyan Services Day Manager	Autism Services Center	304-824-7809	P.O. Box 39	West Hamlin	ΛM	25571
Mike Grady, Executive Director	Autism Services Center	304-525-8014	P.O. Box 507	Huntington	WV	25710
Executive Director	Chamber of Commerce		305 Main St.	Point Pleasant	ΛM	25550
Executive Director	Child and Family Development Program		1200 Main St.	Point Pleasant	ΛM	25550
Bernice Swisher, Transit Coordinator	Christian Help, Inc. of Mingo County	304-393-4251	P.O. Box 1257	Kermit	ΛM	25674
Sister Therese Carew, Executive Director	Christian Help, Inc. of Mingo County	304-393-4251	P.O. Box 1257	Kermit	ΛM	25674
Executive Director	Coalfield Community Action Partnership, Inc.	304-235-1701	P.O. Box 1406	Williamson	MV	25661
Executive Director	Coordinating Council for Independent Living		1428 W 3rd Ave	Williamson	MV	25661
	DHHS, Bureau for Children and Families	304-824-5811	P.O. Box 468	Hamlin	ΛM	25523
	DHHS, Bureau for Children and Families		195 Dingess St.	Logan	ΛM	25601
	DHHS, Bureau for Children and Families		710 Viand St.	Pt. Pleasant	ΛM	25550
	DHHS, Bureau for Children and Families		203 E. Third Ave.	Williamson	MV	25661
Donnie Matney	H-N-H Taxi	304-235-3539	5 Dans Branch Road	Williamson	ΛM	25661
President	L.A. Taxi	304-752-1114	P.O. Box 1406	Logan	ΛM	25601
	Lincoln County Health Department		P.O. Box 527	Hamlin	MV	25523
William Carpenter, Jr., Deputy Director	Lincoln County Opportunity Company, Inc.	304-824-3448	360 Main Street	Hamlin	ΛM	25523
	Logan County Emergency Ambulance Services Authority	304-752-0917	26 1/2 Main Street	Logan	M	25601
	Logan County Health Department	304-792-8630	300 Stratton St.	Logan	WV	25601
Donna Cooke, CEO	Logan-Mingo Area Mental Health, Inc.	304-792-7130	P.O. Box 176	Logan	WV	25601
Tahnee Bryant, Funding Resource Program Mgr	Logan-Mingo Area Mental Health, Inc.	304-792-7130	P.O. Box 176	Logan	ΛM	25601
Renae Riffle, Executive Director	Mason County Action Group	304-675-2369	101 2nd Street, P. O. Box 12	Point Pleasant	WV	25550
	Mason County Health Department		216 5th St.	Point Pleasant	WV	25550
Executive Director	Mingo County Family Resource	304-235-5607	16 W 4th Ave #4	Williamson	WV	25661
	Mingo County Health Department	304-235-3570	P.O. Box 1096	Williamson	WV	25661
	Mingo County Social Services		815 Alderson St.	Williamson	WV	25661
Anne Weeks, President, CEO	Mountain State Centers for Independent Living	304-525-3324	821 Fourth Avenue	Huntington	WV	25701
Christina Meyer	MTM	636-695-5544	16 Hawk Ridge Dr.	Lake Saint Louis	MO	63367
Teresa Cornette, CEO	MTS Ambulance	304-523-1000	2431 Greenup Avenue	Ashland	KY	41101
Reginald Jones, Executive Director	P.R.I.D.E Community Services, Inc.	304-752-2585	P.O. Box 1346 699 Stratton St.	Logan	WV	25601
Vicky Browning, Aging Program Director	P.R.I.D.E Community Services, Inc.	304-752-6868	P.O. Box 1346 699 Stratton St.	Logan	WV	25601
Kim Yost, CEO	Prestera Center	304-525-7851	3375 US Route 60, East	Huntington	WV	25705
Kathy Elliott, Senior Project Administrator	Region II Planning and Development Council	304-529-3357	400 Third Ave.	Huntington	WV	25712
	Southwestern Community Acton Council Inc Head Start Program	304-697-4600	1100 Monroe Avenue	Huntington	WV	25704
Paula Smith, Executive Director	TriRiver Transit	304-824-2944	P.O. Box 436 753 Marconi Drive	Hamlin	WV	25523
Executive Director	Tug Valley Recovery Shelter		515 Harvey St	Williamson		25661
Executive Director	YMCA		400 Main St.	Point Pleasant		25550
Toni Boyd	WV DOT, Division of Public Transit		1900 Kanawha Blvd. East, Bldg. 5, Rm. 906	Charleston	MM	25305

Please Attend: A Public Workshop to Update the Regional Public Transit-Human Services Transportation Plan

Recognizing that transportation services are essential for Seniors, People with Disabilities, Individuals and Families living below the Poverty Level, and the General Public to access employment, education, health services, and community programs,

West Virginia Department of Transportation, Division of Public Transit Cordially Invites You to Attend a Public Workshop to Contribute to the Regional Plan.

Please come and provide your input and insights to discuss unmet transportation <u>needs</u>, <u>gaps</u> in transportation services, and recommended <u>strategies</u> to improve transportation and mobility options in and around Lincoln, Logan, Mason, and Mingo Counties.

All are invited!

Organizations that are or plan to be applicants for Federal Transit Administration Section 5310 <u>must</u> participate in the planning effort.

Kelly Shawn from RLS & Associates, Inc. will facilitate the meeting

Wednesday, September 17 from 10:00 AM to 12:00 PM at TriRiver Transit, 753 Marconi Drive Hamlin, WV 25523

Please RSVP to Zach at 800-684-1458 * Light Refreshments will be served.

*Meeting Facility is Wheelchair Accessible

*If transportation assistance or language translation services are needed, please call Zach at 800-684-1458 in advance, or notify your local agency so that they may coordinate with the meeting facilitators.

Please Attend: A Public Workshop to Update the Regional Public Transit-Human Services Transportation Plan

Recognizing that transportation services are essential for Seniors, People with Disabilities, Individuals and Families living below the Poverty Level, and the General Public to access employment, education, health services, and community programs,

West Virginia Department of Transportation, Division of Public Transit Cordially Invites You to Attend a Public Workshop to Contribute to the Regional Plan.

Please come and provide your input and insights to discuss unmet transportation needs, gaps in transportation services, and recommended strategies to improve transportation and mobility options in and around Lincoln, Logan, Mason, and Mingo Counties.

All are invited!

Organizations that are or plan to be applicants for Federal Transit Administration Section 5310 funds <u>must</u> participate in the planning effort.

Julie Schafer from RLS & Associates, Inc. will facilitate the meeting:

November 7, 2014, 10:00 AM to 12:00 PM at TriRiver Transit, 753 Marconi Dr., Hamlin, WV 25523

Please RSVP to Zach at (800)684-1458 * Light refreshments will be served.

Meeting Facility is Wheelchair Accessible

If transportation assistance or language translation services are needed, please call Zach at (800)684-1458 in advance, or notify your local agency so that they may coordinate with the meeting facilitators



WEST VIRGINIA DEPARTMENT OF TRANSPORTATION Division of Public Transit

1900 Kanawha Boulevard East • Building Five • Room 906 Charleston, West Virginia 25305-0432 • (304) 558-0428 FAX: (304) 558-0174 • TDD: (800) 742-6991

Dear Transportation Stakeholder:

The West Virginia Department of Transportation, Division of Public Transit (DPT) is initiating updates to the Coordinated Public Transit-Human Services Transportation Plan (December 2011). The update is necessary because of the impact that recent Federal legislation has had on the following Federal Transit Administration (FTA) grant programs:

- FTA Section 5316/Job Access Reverse Commute (JARC) and FTA Section 5317 were eliminated as standalone programs.
- FTA Section 5316/JARC was consolidated into FTA Section 5311 and FTA Section 5307, and is now a formula-based allocation.
- FTA Section 5317 was consolidated into FTA Section 5310 and is now a formula-based allocation.
- FTA Section 5310 is now an eligible resource for operating as well as capital dollars; whereas, it was
 previously only eligible for capital dollars.

On July 6, 2012, President Obama signed Moving Ahead for Progress in the 21st Century (MAP-21), reauthorizing surface transportation programs through fiscal year (FY) 2014. The reauthorization took effect on October 1, 2012. MAP-21 included significant changes to the FTA grant programs included in your locally developed Coordinated Public Transit-Human Services Transportation Plan. An update to the needs assessment and strategies listed in the plan is necessary to bring the plans into compliance with MAP-21.

The DPT is working with RLS & Associates, Inc. to update the plans. A local meeting is scheduled for Wednesday, September 17, 2014 from 10:00 a.m. to 12:00 p.m. at TriRiver Transit, 753 Marconi Drive, Hamlin, WV 25523. All grant applications for Section 5310 that will be submitted now through FY 2018 must be clearly stated in the update. Therefore, your participation in the process is required. If you submit an application for a project not included in the plan, it may not be approved due to the requirements set by MAP-21. If you represent an agency, please encourage your clients to attend and provide input. If you are unable to attend the meeting, please contact Laura Brown, from RLS & Associates, Inc. at (813) 482-8828 or lbrown@rlsandassoc.com.

In addition to Section 5310 recipients, organizations that receive Section 5311 funding for public transportation, as well as private and non-profit organizations, human service agencies, and private transportation operators that serve older adults, individuals with disabilities, people with low incomes, and the general public are strongly encouraged to attend. Your attendance is important to ensuring that transportation providers are fully aware of the local transportation needs, and so that those needs and gaps and services are accurately addressed in the coordinated transportation plan update.

We look forward to seeing you at the local meetings.

Sincerely,

Susan O'Connell, Director

WVDOT, Division of Public Transit



WEST VIRGINIA DEPARTMENT OF TRANSPORTATION Division of Public Transit

1900 Kanawha Boulevard East • Building Five • Room 906 Charleston, West Virginia 25305-0432 • (304) 558-0428 FAX: (304) 558-0174 • TDD: (800) 742-6991

Dear Transportation Stakeholder:

The West Virginia Department of Transportation, Division of Public Transit (DPT) is initiating updates to the Coordinated Public Transit-Human Services Transportation Plan (December 2011). The update is necessary because of the impact that recent Federal legislation has had on the following Federal Transit Administration (FTA) grant programs:

- FTA Section 5316/Job Access Reverse Commute (JARC) and FTA Section 5317/New Freedom were eliminated as stand-alone programs.
- FTA Section 5316 was consolidated into FTA Section 5311 and FTA Section 5307, and is now a formulabased allocation.
- FTA Section 5317 was consolidated into FTA Section 5310 and is now a formula-based allocation.
- FTA Section 5310 is now an eligible resource for operating, as well as capital dollars; previously, it was
 only eligible for capital dollars.

On July 6, 2012, President Obama signed Moving Ahead for Progress in the 21st Century (MAP-21), reauthorizing surface transportation programs through fiscal year (FY) 2014. The reauthorization took effect on October 1, 2012. MAP-21 included significant changes to the FTA grant programs included in your locally developed Coordinated Public Transit-Human Services Transportation Plan. An update to the needs assessment and strategies listed in the plan is necessary to bring the plans into compliance with MAP-21.

The DPT is working with RLS & Associates, Inc. to update the plans. The second of two local public meetings is scheduled for Friday, November 7, 2014, 10:00 AM to 12:00 PM at TriRiver Transit, 753 Marconi Dr., Hamlin, WV 25523. The meeting will be an opportunity to prioritize the recommended goals and strategies for coordinated transportation, including Section 5310 projects, for the near future. All grant applications for Section 5310 funding that will be submitted now through FY 2018 must be clearly stated in the recommended goals and strategies. Therefore, your participation in the process is required if you intend to apply for Section 5310 funding. If you submit an application for a project not included in the plan, it may not be approved due to the requirements set by MAP-21. If you represent an agency, please encourage your clients to attend and provide input. If you are unable to attend the meeting, please contact Laura Brown, RLS & Associates, Inc. at (813) 482-8828 or Ibrown@rlsandassoc.com.

In addition to Section 5310 recipients, organizations that receive Section 5311 funding for public transportation, as well as, private and non-profit organizations, human service agencies, and private transportation operators that serve older adults, individuals with disabilities, people with low incomes, and the general public are strongly encouraged to attend. It is also strongly recommended that agencies serving older adults and individuals with disabilities encourage your clients to attend the meeting. Please do so by personal invitation, as well as, posting the enclosed flyer in places where the public and/or your clients gather. Participation is important to ensuring that transportation providers are fully aware of the local transportation needs, so that those needs and gaps in services are accurately addressed in the coordinated transportation plan update.

We look forward to seeing you at the local meetings.

Susa L. O'Canne

Sincerely,

Susan O'Connell, Director

WVDOT, Division of Public Transit

Coordinated Transportation Plan for West Virginia Region II

September, 2014 Sign-In-Sheet

Please Print Name & Agency	Agency Address	Telephone	E-Mail
in Services	Po. Usy 1346 1649 Stratton Greet Legan, Wassol	istos	with regice Pride in logan. com
Nite Padue Prestua Conter Mutz I Neulth	3375 US Rt. 60 E Untington WV	334 525-7851 cd. 1107	michael. produe Pprestea. drg
Tannee Bryaust Lagan Mingo Area Mit.	P.D. BOLLTG LOGON, WV 25001	304-792-7130 ed:1013	tbryant@Imamh.mg
Toni Boyd DOT, Pivision of Public Transt	Blug f Koom 906 1900 Kan Blud E Charleston, WV	304-558-0428	John, R. Boyd @WV, gov
Paula Smith Tri River Transit	to box 436 Hamlin, WV 35533	hhbe-nes-noe	trtpaulae 200min ternatinet
MARIAN Krom Dernice Swisher CHRISTIAN Held	PO. Box 1257 Kerniit, WU25674	304 393-4251	chtransit110 yahocon
A-12			

Sign-In Sheet
2014 Coordinated Public Transit-Human Services Transportation Plan Update for Region II

Meeting 2 November 7, 2014 10am to 12pm Tri River Transit , 753 Marconi Dr.

		230		-	
Phone Number	984-65-23P	79 304-792-74 24.1043		304.393 425/	304-752- 6868 X353
E-mail	masonseniors Qaal , com	tbryante Incomp. 579		terrecional de la constitución d	stephanie. mounts @ loganpride.com
Address	Address: Address: ASSAC	Address: MITC City: Lasan W Zip: Asbol	Address: City:	Address: Address: Address: Activity July Zip: 25674	Address: City:
Organization	MASON COUNTY ACTION GRAVE	Locar Mongo Rea MH Inc.		Gustan	PRIDE
Name	RENAE RAFFILE EXEC. DATR.	Three Bryant Locar Mingo Area Mentallealth	Toni Boyl Actions	States Horene (area)	stephanie Mounts

Sign-In Sheet
2014 Coordinated Public Transit-Human Services Transportation Plan Update for Region II
Meeting 2
November 7, 2014
10am to 12pm Tri River Transit , 753 Marconi Dr.

Name	Organization	Address	E-mail	Phone Number
toley Glocomes	Wide Connuing	Address: 1346		304-753-6868
	Servers	City: Logure, MI		172
	*	Zip: 25001		
<u>į.</u>	11 10	Address: Roy 1257		
Marian	Christian	City: Kermit Wu		304-393
- will		Zip: 25674		7257
	Profesa	3355 USRHOOE	Car Ctoward	200 000
	Carte	City: Hochacter INV	Praka 00	2001 LORSX
175000 15)	Zip: 2570		
4		Address: 436		300/824
	Tri River Irans. +	City: Hawlin WU	Introduce 2000 internet net	
S-120		Z6256 A5583		
		Address:		
		;;;;;;;;;;;;;;;;;;;;;;;;;;;;;;;;;;;;;;		
		Zin:		
		;dr7		







Why Do We Do Coordination Plans?

Why Were Plans Developed?

- Aim to Improve Transportation for People with Disabilities, Older Adults, and Individuals with Low Incomes
- The 2011 Plan is Out of Date with New Legislation and Must be Updated
- MAP-21 (Moving Ahead for Progress in the 21st Century) Requires that a Plan for Certain Funding Programs
 - o FTA Section 5310

Recent History of Coordinated Transportation Plans

- Regional Plans were Last Updated in 2011 to Satisfy SAFETEA-LU Legislation Requirements
 - Your Plan is Available for Download at http://www.transportation.wv.gov/publictransit/Documents/Region%20IV%20Final%20Report.pdf

Recent History of Coordinated Transportation Plans

Participants in the 2011 Region II Plan

- Tri State Transit Authority.
- · Christian Help of Mingo County.
- Prestera Center.
- Wayne Express.
- Tri River Transit.
- KYOVA.
- Pride Community Services.
- · RW Armstrong
- · Autism Services Center.
- · Tri -State Airport
- Region II Division of Primary
 Care

- Wayne County Community Services Organization, Inc.
- Mason County Action Group
- Cabell-Wayne Association of the Blind
- Cabell County Community Services Organization, Inc.
- Cortland Acres Association
- Professional Transportation
- West Virginia Department of Housing
- Ironton Lawrence County Community Action Organization

Recent History of Coordinated Transportation Plans

- MAP-21 was Signed into Law on July 6, 2012; Effective October 1, 2012
 - o Authorizes Programs through September 30, 2014

Program Changes Summary SAFETEA-LU to MAP-21 (Source FTA) Repealed Consolidated Modified • Safety Authority (5329) Clean Fuels Grants (5308) · Urbanized Area Fixed Guideway Capital Investment Grants (5309) Formula Grants (5307) [JARC] Job Access and State of Good Repair Grants (5337) Metropolitan and Statewide Planning (5303 & 5304) Enhanced Mobility of Reverse Commut (5316) [JARC] Seniors and Individuals with Disabilities (5310) [New Freedom] Asset Manage (5326) New Freedom Program (5317) Research, Development, Demonstration, and Deployment (5312) Bus and Bus Facilities Formula Grants (5339) Paul S. Sarbanes Transit in the Parks (5320) Rural Area Formula Grants (5311)[JARC] Public Transpo Technical Assistance and Standards (5314) Emergency Relief (5324) Alternatives Analysis (5339) Human Resources and Training (5322) TOD Planning Pilot Grants (20005(b) of MAP-21) Over-the-Road Bus (Sec. 3038 – TEA-21)

Important Note About MAP-21 Program Changes

 The Elimination of Discretionary Programs (i.e., Section 5316 and 5317) Underscores the Need for Grantees to Carefully Prioritize the Needs of Their Systems and Align their Plans with the New Funding Streams for Formula Assistance Under MAP-21

Why it is Important to Participate

- #1 To Stay Current on Unmet Transportation Needs and Prioritize Effective Solutions
- Recipients of Section 5310 Funding <u>Must</u> Certify that Projects Selected Are Included in the Locally Developed, Coordinated Public Transit-Human Services Transportation Plan

10

Current Section 5310 Funding Recipients in Region II

Section 5310

- Autism Services Center
- Cabell -Wayne Association for the Blind
- Christian Help Center
- Mountain State Centers for Independent Living
- PRIDE Community Services
- Prestera Center for Mental Health Service

Why it is Important to Participate

- Other Stakeholders (not Receiving Section 5310 funds) are Reminded that Local Match is Required for FTA Funded Programs
 - Local Match May be Derived from Non-DOT Transportation Funding Sources (i.e., DHHS, Veteran's Affairs, Local Government, Local Businesses, Non-Profits, and Others)

Stakeholder Participation Goal in the 2014 Plan Update

- Transportation Providers (public, private, nonprofit, agency, etc.)
- Human Service Agencies and Other Organizations that Serve
 - o Individuals with Disabilities
 - o Older Adults
 - o People with Low Incomes
 - o General Public
- · Regional Planning Council
- West Virginia DOT, DPT
- Local Citizens

UPDATE OF CURRENT RESOURCES AND UNMET NEEDS

14

Unmet Transportation Needs And Gaps In Services

Please Spend 5 Minutes Writing At Least <u>5</u> Challenges or Unmet Transportation Needs for People in Your County or the Region

Please Be As Specific as Possible
Instead of "Early Morning Transportation,"
Say "Transportation for Medical Appointments in
_____ County between 5:00 AM and 7:00 AM"

Existing Resources Who are the transportation providers in Each County Today (public, private, and non-profit)? Cabell Logan Wayne Mason Lincoln Mingo

Review of 2011 Goals						
Goals	Access to Transportation	Capacity Issues	Days/Hours of Transportation Services	Information Needs Information Sharing	Cooperation and Coordination	Lack of Fundi
Goal #1- Improve Communications				х	х	
Goal #2 - Hire A Mobility Manager	х			х	X	х
Goal #3 - Improve Service Areas, Days, and Hours	х	х	х			
Goal #4 - Control Operating Costs						х
Goal #5 - Acquire an Adequate Number of Vehicles	х	х				
Goal #6 - Improve Intercity Transportation	х		х			
Goal #7- Improve Transportation In Mason County	х		х			
Goal #8: Economic Development	х		х	х	х	х

A Review of Goals from the 2011 Plan

- 1. Improve Communication Among Public Transportation Providers, Non-Profits, For-Profits with the Intent to Fill Gaps and Reduce Unnecessary Duplication in Each County
- 2. Hire Mobility Manager

A Review of Goals from the 2011 Plan

3. Extend service areas, service days and hours, and enhance public transportation services across the Region, particularly in the most rural portions, thereby increasing the availability of services for senior citizens, persons with disabilities, low income individuals, and other transportation disadvantaged individuals.

Goals from the 2011 Plan

- 4. Control escalating operating costs and fuel budgets and address lack of funds for public transportation. Control Operating Costs and **Diversify Revenue Sources**
- 5. Ensure there are an adequate number of vehicles to enable providers to use an appropriately sized vehicle to meet rider's needs while minimizing costs and provide a volume of lift-equipped vehicles that will continue to meet the transportation needs of the ever - increasing older adult population.

Goals from the 2011 Plan

- 6. Provide additional intercity transportation options in the Region and beyond.
- 7. Improve public transportation services in Mason County.

Goals from the 2011 Plan

8. Address any economic development opportunities that could benefit from the support of transportation service provided by private, public, non-profit, or human service agency operators.

22

Progress on 2011 Goals

- What Progress was Made on the 2011 Goals?
 - o Mobility Manger Hired?
 - o Communication Systems in Place?
 - $\circ \ Mason \ County \ Improvements?$
 - vehicles Secured?
 - o Intercity Transit?
 - Economic Development?

New Goals and Priorities

 What are Preliminary Coordinated Transportation Goals and Priorities that You would Recommend for 2014-2018?

NEXT STEPS FOR THE PLANNING PROCESS

Update Inventory and Needs Assessment

- RLS Interviews Transportation Providers
- Stakeholders Complete a Survey or Interview
- Distribute Public Needs Assessment Surveys:
 - On-line with Announcements on Vehicles and Posted at Agencies
 - o Paper Copies Available Soon in Your Community
- Draft Inventory and Needs Assessment Report Issued

26

Public Meeting #2

- Date: Week of October
- Location:
- Agenda: Discuss Proposed Strategies and Priorities
 - $_{\circ}\,$ The Refined Priorities will go into the Final Plan

Participation Reminder

- Participation in Meetings and Interviews is Required for Section 5310 Funding Eligibility –
 - Applications for Section 5310 Funding Must be Part of the Coordinated Transportation Plan.

RIS

Questions?

FOLLOW UP QUESTIONS:

- RLS & Associates, Inc. 1-937-299-5007 Phone (937) 299-1055 Fax
 - -lbrown@rlsandassoc.com
 - -jschafer@rlsandassoc.com






Purpose of Coordination Plans?

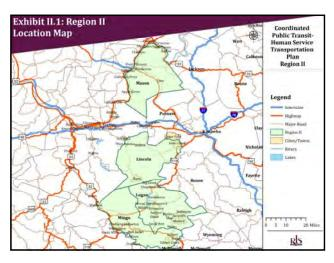
Why Were Plans Developed?

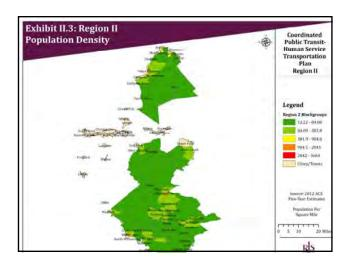
- Aim to Improve Transportation for People with Disabilities, Older Adults, and Individuals with Low Incomes
- The 2011 Plan is Out of Date with New Legislation and Must be Updated
- MAP-21 (Moving Ahead for Progress in the 21st Century) Requires that a Plan for Certain Funding Programs
 - $\circ \;\; FTA\; Section\; 5310$

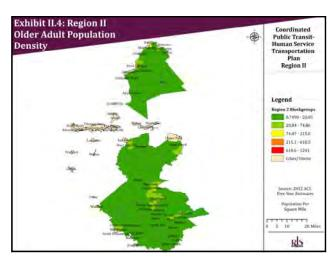
Recent History of Coordinated Transportation Plans

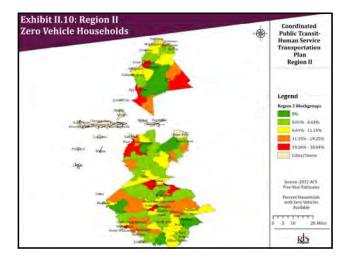
- Regional Plans were Last Updated in 2011 to Satisfy SAFETEA-LU Legislation Requirements
 - Your 2011 Plan is Available for Download at http://www.transportation.wv.gov/publictransit/Pages/PublicTransit-HumanServicesTransportationPlans.aspx











COORDINATED TRANSPORTATION GOALS AND STRATEGIES

Purpose

- Goals Must Be Directly Related to Unmet Transportation Needs and Gaps in Service
- > Section 5310 Grant Application Projects Must Be Directly Related to Goals and Needs
- > Goals and Strategies Must be Prioritized:
- 1. Immediate Implementation (6 mos. to 1 Year)
- 2. Mid-Term Implementation (1 to 2 Years)
- 3. Near-Term Implementation (2 to 3 Years)
- 4. Long-Term Implementation (3 to 4+Years)

Identified Unmet Transportation Needs/Challenges/Gaps

UNMET NEEDS, GAPS, CHALLENGES TO BE ADDRESSED

□ NEEDS IDENTIFED DURING THE 1st MEETING

Logan County

- Money to hire more drivers to provide and cover more area in Logan County
- ◆ No Emergency transportation services on weekends other than ambulance service
- ◆ Very little long distance service to doctor and hospital appointments
- ♦ No late evening transportation other than ambulance service
- ◆ Central location for information on NEMT providers
- Need for more types of transportation
- Need for longer trips to larger cities that clients have no way to get to
- Needs for rural area to get to medical facilities in cities

- We need more people to provide the transportation – long gaps between required trainings, i.e., PASS Training
- More transportation "runs" gaps and people remaining at locations longer than needed
- Man, Lake, Sharples many rural areas not covered and most people have no means to get out of their area to a pickup spot
- No emergency transportation for evening and weekends
- ◆ Central location for community to call for transportation information

- Aides or person to ride with them not all IDD adults have that
- ◆ To find more qualified employees
- ◆ Attendants to go with elderly
- Transportation on weekends (Saturday from 12-6 or 12-8, not before 10am)
- ◆ Transportation during the week after 6:00pm till about 9pm

Lincoln County

- ◆ To find more qualified employees
- ♦ Attendants to go with elderly
- ◆ Transportation on weekends
- Transportation during the week after 6:00pm

Mason County

- Need for more types of transportation
 Need for longer trips to larger cities that clients have no
- ♦ Needs for rural area to get to medical facilities in cities
- ◆ Columbus & Cleveland Medical Appointments

Mingo County

- Definitely need more transportation available to public
- We need services available going long distance to Huntington, Charleston, and Pikeville to specialists
- Just more availability in our rural area, a fixed route doesn't work well
- ♦ More medical transportation
- Same day service

22

- ♦ We need more for the elderly
- ◆ We need more people to provide the transportation – long gaps between required trainings, i.e., PASS Training
- More transportation "runs" gaps and people remaining at locations longer than needed
- Man, Lake, Sharples many rural areas not covered and most people have no means to get out of their area to a pickup spot
- Non emergency transportation for evening and weekends

- ◆ Central location for community to call for transportation information
- Aides or person to ride with them not all IDD adults have that
- ♦ Attendants to go with elderly
- ◆ Transportation on weekends
- ◆ Transportation during the week after 6:00pm till about 9pm
- Smaller wheelchair van that can turn around at peoples homes (proper size vehicles)

- Earlier and later transportation to specialty appointments
- ♦ Saturday transportation
- Longer transportation to Huntington and Ashland
- ♦ Access to larger cities maybe a bus stop in Kermit
- Funding for more rural
- Extended hours for hospital release
- Mingo to Logan for specialists and dialysis

TIME TO DEVELOP NEW COORDINATED TRANSPORTATION STRATEGIES

Strategies to Address Unmet Needs/Gaps/Challenges

REQUIRED TOPICS FOR EACH STRATEGY

- □ Describe the Strategy and the Need it Addresses
- □ Who is Responsible for Implementation (could be local organizations, State Organizations, and/or a Combination)
- $\hfill \square$ What is the Timeline/Priority for Implementation

(1) 6 mos. To 1 Yr. (2) 1 in 2 Years (3) 2 in 3 Years (4) 3 in 4+ Years

Potential Goals for the 2014 Plan

 Improve Communication Among Public Transportation Providers, Non-Profits, For-Profits with the Intent to Fill Gaps and Reduce Unnecessary Duplication in Each County

Potential Goals for the 2014 Plan

2. Extend service areas, service days and hours, and enhance public transportation services across the Region, particularly in the most rural portions, thereby increasing the availability of services for senior citizens, persons with disabilities, low income individuals, and other transportation disadvantaged individuals.

Potential Goals for the 2014 Plan

- 3. Control Operating Costs and Diversify Revenue Sources
- 4. Ensure there are an adequate number of vehicles to enable providers to use an appropriately sized vehicle to meet rider's needs.
- Establish affiliation/membership with statewide transit organization to enable rural and community transit to have a strong voice.
 - MTM issues

20

Potential Goals for the 2014 Plan

- 6. Provide additional transportation options in the Region and beyond.
 - Evening Service
 - Recurring 3 and 5 day per week trips
 - Same day medical and medical releases
- 7. Maintain existing level of transportation service throughout the community.

Goals from the 2011 Plan

8. Address any economic development opportunities that could benefit from the support of transportation service provided by private, public, non-profit, or human service agency operators.

Update Inventory and Needs Assessment

- RLS Continues Interviews Transportation Providers
- Distribute/Collect Public Needs Assessment Surveys:
 - o Paper Copies Available in Your Community
- Draft Report Issued to Stakeholders for Review (via email)
- Final Plan Issued for Local Adoption.
 - Instructions will be provided for how to adopt the plans
 - o Plans **must** be adopted at the local level



Questions?

- RLS & Associates, Inc.
 1-800-684-1458 Phone
 (937) 299-1055 Fax
 - <u>lbrown@rlsandassoc.com</u>
 - jschafer@rlsandassoc.com

ww.risandessoc.com

Access to Transportation - WV Coordinated Transportation Plan Update

1. Transportation Survey

You have a family member or friend to take you where you need to go You use an agency transportation service to take you where you need to go You use public transportation to take you where you need to go ease write in the name of the agency or public transportation provider What do you need to do but cannot because you do not have transportation Go to work Go to medical appointments Shop to feed yourself or your family (go to grocery stores, farmers markets, nutrition sites such as food banks, etc) Go to school (vocational school, college, university, etc) Do errands (shopping, library, etc) Go to other appointments (social service, legal, etc) Attend social outings Attend Sunday religious services	You have a family member or friend to take you where you need to go You use an agency transportation service to take you where you need to go You use public transportation to take you where you need to go ease write in the name of the agency or public transportation provider What do you need to do but cannot because you do not have transportation Go to work Go to medical appointments Shop to feed yourself or your family (go to grocery stores, farmers markets, nutrition sites such as food banks, etc) Go to school (vocational school, college, university, etc) Do errands (shopping, library, etc) Go to other appointments (social service, legal, etc) Attend social outings Attend Sunday religious services	You have a family member or friend to take you where you need to go You use an agency transportation service to take you where you need to go You use public transportation to take you where you need to go ease write in the name of the agency or public transportation provider What do you need to do but cannot because you do not have transportation Go to work Go to medical appointments Shop to feed yourself or your family (go to grocery stores, farmers markets, nutrition sites such as food banks, etc) Go to school (vocational school, college, university, etc) Do errands (shopping, library, etc) Go to other appointments (social service, legal, etc) Attend social outings	You have a family member or friend to take you where you need to go You use an agency transportation service to take you where you need to go You use public transportation to take you where you need to go ease write in the name of the agency or public transportation provider What do you need to do but cannot because you do not have transportation Go to work Go to medical appointments Shop to feed yourself or your family (go to grocery stores, farmers markets, nutrition sites such as food banks, etc) Go to school (vocational school, college, university, etc) Do errands (shopping, library, etc) Go to other appointments (social service, legal, etc) Attend Sunday religious services		You drive your own vehicle	
You use an agency transportation service to take you where you need to go You use public transportation to take you where you need to go Base write in the name of the agency or public transportation provider What do you need to do but cannot because you do not have transportation Go to work Go to medical appointments Shop to feed yourself or your family (go to grocery stores, farmers markets, nutrition sites such as food banks, etc) Go to school (vocational school, college, university, etc) Do errands (shopping, library, etc) Go to other appointments (social service, legal, etc) Attend Sunday religious services	You use an agency transportation service to take you where you need to go You use public transportation to take you where you need to go ease write in the name of the agency or public transportation provider What do you need to do but cannot because you do not have transportation Go to work Go to medical appointments Shop to feed yourself or your family (go to grocery stores, farmers markets, nutrition sites such as food banks, etc) Go to school (vocational school, college, university, etc) Do errands (shopping, library, etc) Go to other appointments (social service, legal, etc) Attend social outings Attend Sunday religious services	You use an agency transportation service to take you where you need to go You use public transportation to take you where you need to go ease write in the name of the agency or public transportation provider What do you need to do but cannot because you do not have transportation Go to work Go to medical appointments Shop to feed yourself or your family (go to grocery stores, farmers markets, nutrition sites such as food banks, etc) Go to school (vocational school, college, university, etc) Do errands (shopping, library, etc) Go to other appointments (social service, legal, etc) Attend social outings Attend Sunday religious services	You use an agency transportation service to take you where you need to go You use public transportation to take you where you need to go Base write in the name of the agency or public transportation provider What do you need to do but cannot because you do not have transportation Go to work Go to medical appointments Shop to feed yourself or your family (go to grocery stores, farmers markets, nutrition sites such as food banks, etc) Go to school (vocational school, college, university, etc) Do errands (shopping, library, etc) Go to other appointments (social service, legal, etc) Attend social outings Attend Sunday religious services		You walk or ride a bicycle to get where ever you need to go	
You use <u>public transportation</u> to take you where you need to go case write in the name of the agency or public transportation provider What do you need to do but cannot because you do not have transportation Go to work Go to medical appointments Shop to feed yourself or your family (go to grocery stores, farmers markets, nutrition sites such as food banks, etc) Go to school (vocational school, college, university, etc) Do errands (shopping, library, etc) Go to other appointments (social service, legal, etc) Attend social outings Attend Sunday religious services	You use <u>public transportation</u> to take you where you need to go ease write in the name of the agency or public transportation provider What do you need to do but cannot because you do not have transportation Go to work Go to medical appointments Shop to feed yourself or your family (go to grocery stores, farmers markets, nutrition sites such as food banks, etc) Go to school (vocational school, college, university, etc) Do errands (shopping, library, etc) Go to other appointments (social service, legal, etc) Attend social outings Attend Sunday religious services	You use <u>public transportation</u> to take you where you need to go ease write in the name of the agency or public transportation provider What do you need to do but cannot because you do not have transportation Go to work Go to medical appointments Shop to feed yourself or your family (go to grocery stores, farmers markets, nutrition sites such as food banks, etc) Go to school (vocational school, college, university, etc) Do errands (shopping, library, etc) Go to other appointments (social service, legal, etc) Attend social outings Attend Sunday religious services	You use <u>public transportation</u> to take you where you need to go case write in the name of the agency or public transportation provider What do you need to do but cannot because you do not have transportation Go to work Go to medical appointments Shop to feed yourself or your family (go to grocery stores, farmers markets, nutrition sites such as food banks, etc) Go to school (vocational school, college, university, etc) Do errands (shopping, library, etc) Go to other appointments (social service, legal, etc) Attend social outings Attend Sunday religious services		You have a family member or friend to take you where you need to go	
What do you need to do but cannot because you do not have transportation Go to work Go to medical appointments Shop to feed yourself or your family (go to grocery stores, farmers markets, nutrition sites such as food banks, etc) Go to school (vocational school, college, university, etc) Do errands (shopping, library, etc) Go to other appointments (social service, legal, etc) Attend social outings Attend Sunday religious services	What do you need to do but cannot because you do not have transportation Go to work Go to medical appointments Shop to feed yourself or your family (go to grocery stores, farmers markets, nutrition sites such as food banks, etc) Go to school (vocational school, college, university, etc) Do errands (shopping, library, etc) Go to other appointments (social service, legal, etc) Attend social outings Attend Sunday religious services	What do you need to do but cannot because you do not have transportation Go to work Go to medical appointments Shop to feed yourself or your family (go to grocery stores, farmers markets, nutrition sites such as food banks, etc) Go to school (vocational school, college, university, etc) Do errands (shopping, library, etc) Go to other appointments (social service, legal, etc) Attend social outings Attend Sunday religious services	What do you need to do but cannot because you do not have transportation Go to work Go to medical appointments Shop to feed yourself or your family (go to grocery stores, farmers markets, nutrition sites such as food banks, etc) Go to school (vocational school, college, university, etc) Do errands (shopping, library, etc) Go to other appointments (social service, legal, etc) Attend social outings Attend Sunday religious services		You use an <u>agency transportation service</u> to take you where you need to go	
What do you need to do but cannot because you do not have transportation Go to work Go to medical appointments Shop to feed yourself or your family (go to grocery stores, farmers markets, nutrition sites such as food banks, etc) Go to school (vocational school, college, university, etc) Do errands (shopping, library, etc) Go to other appointments (social service, legal, etc) Attend social outings Attend Sunday religious services	What do you need to do but cannot because you do not have transportation Go to work Go to medical appointments Shop to feed yourself or your family (go to grocery stores, farmers markets, nutrition sites such as food banks, etc) Go to school (vocational school, college, university, etc) Do errands (shopping, library, etc) Go to other appointments (social service, legal, etc) Attend social outings Attend Sunday religious services	What do you need to do but cannot because you do not have transportation Go to work Go to medical appointments Shop to feed yourself or your family (go to grocery stores, farmers markets, nutrition sites such as food banks, etc) Go to school (vocational school, college, university, etc) Do errands (shopping, library, etc) Go to other appointments (social service, legal, etc) Attend social outings Attend Sunday religious services	What do you need to do but cannot because you do not have transportation Go to work Go to medical appointments Shop to feed yourself or your family (go to grocery stores, farmers markets, nutrition sites such as food banks, etc) Go to school (vocational school, college, university, etc) Do errands (shopping, library, etc) Go to other appointments (social service, legal, etc) Attend social outings Attend Sunday religious services		You use <u>public transportation</u> to take you where you need to go	
Go to work Go to medical appointments Shop to feed yourself or your family (go to grocery stores, farmers markets, nutrition sites such as food banks, etc) Go to school (vocational school, college, university, etc) Do errands (shopping, library, etc) Go to other appointments (social service, legal, etc) Attend social outings Attend Sunday religious services	Go to work Go to medical appointments Shop to feed yourself or your family (go to grocery stores, farmers markets, nutrition sites such as food banks, etc) Go to school (vocational school, college, university, etc) Do errands (shopping, library, etc) Go to other appointments (social service, legal, etc) Attend social outings Attend Sunday religious services	Go to work Go to medical appointments Shop to feed yourself or your family (go to grocery stores, farmers markets, nutrition sites such as food banks, etc) Go to school (vocational school, college, university, etc) Do errands (shopping, library, etc) Go to other appointments (social service, legal, etc) Attend social outings Attend Sunday religious services	Go to work Go to medical appointments Shop to feed yourself or your family (go to grocery stores, farmers markets, nutrition sites such as food banks, etc) Go to school (vocational school, college, university, etc) Do errands (shopping, library, etc) Go to other appointments (social service, legal, etc) Attend social outings Attend Sunday religious services	lea	e write in the name of the agency or public transportation provider	
Go to work Go to medical appointments Shop to feed yourself or your family (go to grocery stores, farmers markets, nutrition sites such as food banks, etc) Go to school (vocational school, college, university, etc) Do errands (shopping, library, etc) Go to other appointments (social service, legal, etc) Attend social outings Attend Sunday religious services	Go to work Go to medical appointments Shop to feed yourself or your family (go to grocery stores, farmers markets, nutrition sites such as food banks, etc) Go to school (vocational school, college, university, etc) Do errands (shopping, library, etc) Go to other appointments (social service, legal, etc) Attend social outings Attend Sunday religious services	Go to work Go to medical appointments Shop to feed yourself or your family (go to grocery stores, farmers markets, nutrition sites such as food banks, etc) Go to school (vocational school, college, university, etc) Do errands (shopping, library, etc) Go to other appointments (social service, legal, etc) Attend social outings Attend Sunday religious services	Go to work Go to medical appointments Shop to feed yourself or your family (go to grocery stores, farmers markets, nutrition sites such as food banks, etc) Go to school (vocational school, college, university, etc) Do errands (shopping, library, etc) Go to other appointments (social service, legal, etc) Attend social outings Attend Sunday religious services			
Go to medical appointments Shop to feed yourself or your family (go to grocery stores, farmers markets, nutrition sites such as food banks, etc) Go to school (vocational school, college, university, etc) Do errands (shopping, library, etc) Go to other appointments (social service, legal, etc) Attend social outings Attend Sunday religious services	Go to medical appointments Shop to feed yourself or your family (go to grocery stores, farmers markets, nutrition sites such as food banks, etc) Go to school (vocational school, college, university, etc) Do errands (shopping, library, etc) Go to other appointments (social service, legal, etc) Attend social outings Attend Sunday religious services	Go to medical appointments Shop to feed yourself or your family (go to grocery stores, farmers markets, nutrition sites such as food banks, etc) Go to school (vocational school, college, university, etc) Do errands (shopping, library, etc) Go to other appointments (social service, legal, etc) Attend social outings Attend Sunday religious services	Go to medical appointments Shop to feed yourself or your family (go to grocery stores, farmers markets, nutrition sites such as food banks, etc) Go to school (vocational school, college, university, etc) Do errands (shopping, library, etc) Go to other appointments (social service, legal, etc) Attend social outings Attend Sunday religious services	V	hat do you need to do but cannot because you do not have transp	ortation
Shop to feed yourself or your family (go to grocery stores, farmers markets, nutrition sites such as food banks, etc) Go to school (vocational school, college, university, etc) Do errands (shopping, library, etc) Go to other appointments (social service, legal, etc) Attend social outings Attend Sunday religious services	Shop to feed yourself or your family (go to grocery stores, farmers markets, nutrition sites such as food banks, etc) Go to school (vocational school, college, university, etc) Do errands (shopping, library, etc) Go to other appointments (social service, legal, etc) Attend social outings Attend Sunday religious services	Shop to feed yourself or your family (go to grocery stores, farmers markets, nutrition sites such as food banks, etc) Go to school (vocational school, college, university, etc) Do errands (shopping, library, etc) Go to other appointments (social service, legal, etc) Attend social outings Attend Sunday religious services	Shop to feed yourself or your family (go to grocery stores, farmers markets, nutrition sites such as food banks, etc) Go to school (vocational school, college, university, etc) Do errands (shopping, library, etc) Go to other appointments (social service, legal, etc) Attend social outings Attend Sunday religious services		Go to work	
Go to school (vocational school, college, university, etc) Do errands (shopping, library, etc) Go to other appointments (social service, legal, etc) Attend social outings Attend Sunday religious services	Go to school (vocational school, college, university, etc) Do errands (shopping, library, etc) Go to other appointments (social service, legal, etc) Attend social outings Attend Sunday religious services	Go to school (vocational school, college, university, etc) Do errands (shopping, library, etc) Go to other appointments (social service, legal, etc) Attend social outings Attend Sunday religious services	Go to school (vocational school, college, university, etc) Do errands (shopping, library, etc) Go to other appointments (social service, legal, etc) Attend social outings Attend Sunday religious services		Go to medical appointments	
Do errands (shopping, library, etc) Go to other appointments (social service, legal, etc) Attend social outings Attend Sunday religious services	Do errands (shopping, library, etc) Go to other appointments (social service, legal, etc) Attend social outings Attend Sunday religious services	Do errands (shopping, library, etc) Go to other appointments (social service, legal, etc) Attend social outings Attend Sunday religious services	Do errands (shopping, library, etc) Go to other appointments (social service, legal, etc) Attend social outings Attend Sunday religious services		Shop to feed yourself or your family (go to grocery stores, farmers markets, nutrition sites such as food banks	s, etc)
Go to other appointments (social service, legal, etc) Attend social outings Attend Sunday religious services	Go to other appointments (social service, legal, etc) Attend social outings Attend Sunday religious services	Go to other appointments (social service, legal, etc) Attend social outings Attend Sunday religious services	Go to other appointments (social service, legal, etc) Attend social outings Attend Sunday religious services		Go to school (vocational school, college, university, etc)	
Attend social outings Attend Sunday religious services	Attend social outings Attend Sunday religious services	Attend social outings Attend Sunday religious services	Attend social outings Attend Sunday religious services		Do errands (shopping, library, etc)	
Attend Sunday religious services	Attend Sunday religious services	Attend Sunday religious services	Attend Sunday religious services		Go to other appointments (social service, legal, etc)	
					Attend social outings	
ner (please specify)	her (please specify)	her (please specify)	ner (please specify)		Attend Sunday religious services	
				he	(please specify)	

on't go to medical appointr	
an't work because you don' on't go to medical appointr nd it difficult to feed yourse	't have reliable transportation
on't go to medical appointr	
nd it difficult to feed yourse	ments because you don't have reliable transportation
	elf or your family because you don't have reliable transportation
e not able to further your ed	ducation because you don't have reliable transportation
e not able to do errands bed	cause you don't have reliable transportation
e not able to go to other app	pointments (social services, legal, etc) because you don't have reliable transportation
an't attend Sunday religiou	s services because you don't have reliable transportation
se specify)	
at county do you	u live in?
at county do you	County
	County
ia	County
many people live	county e in your home?
many people live	e in your home?
many people live	e in your home?
many people lived dults hildren (under the age of 1 see tell us your age	e in your home?
many people lived dults hildren (under the age of 1 se tell us your age	e in your home?

Access to Transportation - WV Coordinated Transportation Plan Update

8. \	Which of the following best represents your ethnic or racial heritage?
0	White (non-Hispanic)
0	Black or African American
0	Latino or Hispanic American
0	East Asian or Asian American
0	South Asian or Indian American
0	Middle Eastern or Arab American
0	Native American or Alaska Native
Othe	er (please specify)
9. I	s there someone with a disability in your household that limits his or her mobility, or
	lity to drive or use other available transportation services?
0	Yes
0	No
10.	What is your approximate household income?
0	Less than \$10,000 a year
0	More than \$10,000 but less than \$15,000 a year
0	More than \$15,000 but less than \$20,000 a year
0	More than \$20,000 but less than \$25,000 a year
0	More than \$25,000 but less than \$30,000 a year
0	More than \$30,000 but less than \$35,000 a year
0	More than \$35,000 but less than \$40,000 a year
0	More than \$40,000 but less than \$45,000 a year
0	More than \$45,000 but less than \$50,000 a year
0	More than \$50,000 but less than \$55,000 a year
0	More than \$55,000 but less than \$60,000 a year
0	More than \$60,000 but less than \$65,000 a year
0	More than \$65,000 but less than \$70,000 a year
0	More than \$70,000 but less than \$75,000 a year
0	More than \$75,000 but less than \$80,000 a year
0	More than \$80,000 but less than \$85,000 a year
0	More than \$85,000 a year

	l. Is English your first or primary languaલ	ge?
0	Yes	
0	No	
2.	2. If English is not your first language, w	hat language do you speak at home?
0	Spanish	
0	Korean	
0	Vietnamese	
0	Chinese or Mandarin	
Othe	ther (please specify)	
3.	3. Would you utilize any of the following	resources for updates on this topic in the future?
Ple	lease select all that apply.)	
	Twitter	
	Facebook	
	WV Division of Public Transit Website	
	Local Agency or Transit System Website	
	Text Messages	
	Email	
	Other Social Media (please specify)	
/ir		us understand the transportation needs of West rith us your comments or concerns about the rea.
/ir	rginia. Please use this space to share w	rith us your comments or concerns about the

The Regional Coordinated Public Transit-Human Services Transportation Plan Update for the Region II study area, including Lincoln, Logan, Mason, and Mingo Counties, as completed in August 2015 must be locally adopted.

Your signature below indicates that the organization you represent or yourself is a participant in the coordinated transportation plan and that you adopt this Plan for coordinated transportation efforts for 2015 - 2019.

Name of Plan Participant:	Craig Zappen	
Title of Plan Participant:	Risk Manager	
Organization Representing:	Prestera Center	
Or Senior, Individual With di	isability, Low Income or General Public Representative:	
Signature ASS	10/6/15 Date	
Signature	Date	
Signature	Date	

The Regional Coordinated Public Transit-Human Services Transportation Plan Update for the Region II study area, including Lincoln, Logan, Mason, and Mingo Counties, as completed in August 2015 must be locally adopted.

Your signature below indicates that the organization you represent or yourself is a participant in the coordinated transportation plan and that you adopt this Plan for coordinated transportation efforts for 2015 – 2019.

Name of Man Participant. Sister 7	herese Carea
Title of Plan Participant: Execution	ve Director
Organization Representing. Christia	ntelp Inc., of Mingo County
Or Senior, Individual With disability, Low	Income or Seneral Public Representative:
Sixter Sheresd	are 10/1/15
ognature	Date
gnature	Date

The Regional Coordinated Public Transit Haman Services Transportation Plan Update for the Region II study area, including Lincoln, Logan, Mason, and Mingo Counties, as completed in August 2015 must be locally adopted.

Your signature below indicates that the organization you represent or yourself is a participant in the coordinated transportation plan and that you adopt this Plan for coordinated transportation efforts for 2015 – 2019.

Name of Plan Participant.	DNNA J. Cooke
Title of Plan Participant. Chief	Executive Officer
Organization Representing	+ Mingo Area Mental Health, Inc.
	y, Low Income or General Public Representative
Sign flure	10/05/2015
Signature	Date
Signature	Date

The Regional Coordinated Public Transit-Human Services Transportation Plan Update for the Region II study area, including Lincoln, Logan, Mason, and Mingo Counties, as completed in August 2015 must be locally adopted.

Your signature below indicates that the organization you represent or yourself is a participant in the coordinated transportation plan and that you adopt this Plan for coordinated transportation efforts for 2014-2018.

Name of Plan Participant:	E RIFFLE
Title of Plan Participant: EXECUTE	DETERECTOR
Organization Representing:	COUNTY ACTION GROWN, AND
Or Senior, Individual With disability, Low Inc	
Signature Signature	10-1-15 Date
Signature	Date
Signature	Date

The Regional Coordinated Public Transit-Human Services Transportation Plan Update for the Region II study area, including Lincoln, Logan, Mason, and Mingo Counties, as completed in August 2015 must be locally adopted.

Your signature below indicates that the organization you represent or yourself is a participant in the coordinated transportation plan and that you adopt this Plan for coordinated transportation efforts for 2015 - 2019.

Name of Plan Participant: Houlu S.	Smith
Title of Plan Participant: Executive	Diator
Organization Representing: Tri River	Transit Huthority
Or Senior, Individual With disability, Low Incom	0
Mula C. Suussa Signature	10-6-2015 Date
signature	Date
Signature	Date

The Regional Coordinated Public Transit-Human Services Transportation Plan Update for the Region II study area, including Lincoln, Logan, Mason, and Mingo Counties, as completed in August 2015 must be locally adopted.

Your signature below indicates that the organization you represent or yourself is a participant in the coordinated transportation plan and that you adopt this Plan for coordinated transportation efforts for 2014-2018.

Name of Plan Participant: REGINA	d James
Title of Plan Participant: EXE. QUE	
Organization Representing: PRIDE (Bommunity SERVICES, Inc
Or Senior, Individual With disability, Low Inco	ome or General Public Representative:
Regenal Jones	9/18/15 Date
Stephene Mourts	9/18/15 Date
Signature	Date